





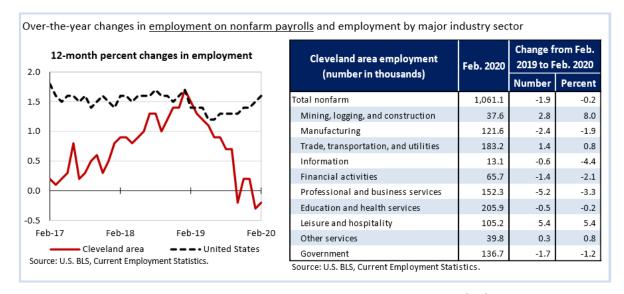


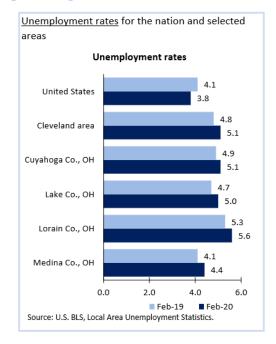




# Sec. Treasurer and CEO Update: COVID-19 April 14, 2020 **Board of Trustees Meeting**

#### **Economic Conditions**



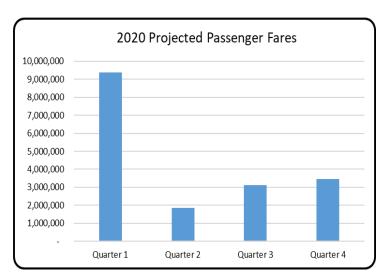


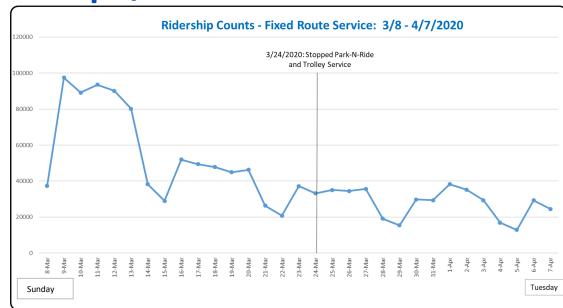
Ohio unemployment claims: last 3 weeks ending 4/4/2020: 696,519 vs. total 2019 claims of 364,603 - ODJFS

S&P Global: all sectors on negative outlook, including state & local government agencies, utilities, community colleges, housing, and special districts (transit)

Greater Cleveland Regional Transit Authority

# Ridership / Fares





Budgeted 2020 Passenger Fares Projected 2020 Passenger Fares Projected loss \$41.4 million

\$19.3 million

\$22.1 million

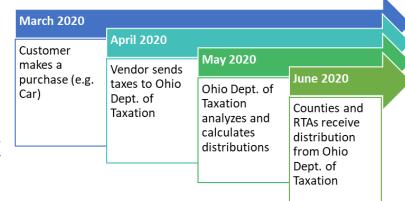
Greater Cleveland Regional Transit Authority



## Sales & Use Tax

- 1% on sales of tangible personal property and other transactions in Cuyahoga County
  - Bars / Restaurants / Hotels / Tourism
  - Vehicles / Watercraft
  - Services (Salons/Barbers, Cleaning, etc)
  - Clothing / Electronics / On-Line Sales
- 3 month lag between activity and tax receipts from State

Sales & Use Tax Breakdown for Cuyahoga County			
5.75%			
1.25%			
1.00%			
8.00%			





# Sales & Use Tax

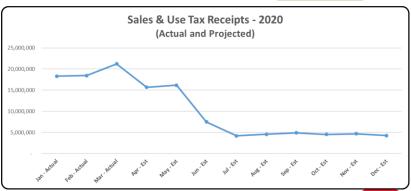
- March Receipts: \$21.2 million
  - Transactions: December 2019
- March 2020 sales tax
  - Will receive in June 2020
  - Estimate 60% drop from budget
    - June projected: \$7.5 million
    - Loss of \$11.1 million
- 2020 Sales tax:

Budgeted: \$215.4 million

Projected: \$124.5 million

Projected loss: \$ 90.9 million (42% decrease)







# Estimated Reduction in Expenses

•	Salaries/Overtime/Payroll Taxes/Fringes	\$8.7 million
---	---	---------------

Service Reductions / Selective Hiring Freeze

•	Fuel	\$2.	4 mil	llior
•	ruei	<b>&gt;</b> Z.	4 MII	IIIOr

•	Services/Supplies	(Non-COVID related)		\$2.2 million
---	-------------------	---------------------	--	---------------

•	<b>Purchased Train</b>	nsportation	\$2.6 million
---	------------------------	-------------	---------------



# Projected COVID-19 Expenses

#### Through 4/4/2020

<ul> <li>Cleaning, Disinfecting (salaries &amp; payroll taxes)</li> </ul>	\$154,400
<ul> <li>Supplies &amp; equipment for cleaning &amp; disinfecting</li> </ul>	95,500
<ul> <li>Services (on-call for deep disinfecting, temperature taking)</li> </ul>	131,000
<ul> <li>IT Equipment (laptops for working from home)</li> </ul>	204,200
Total expenses through 4/4/2020	\$616,500
Additional costs incurred (COVID Task Force Meetings)	\$ 28,800
2020 Total Projected Year-end Expenses	
<ul> <li>Cleaning, Disinfecting (salaries &amp; payroll taxes)</li> </ul>	\$1,560,600
<ul> <li>Supplies &amp; equipment for cleaning &amp; disinfecting</li> </ul>	676,600
<ul> <li>One-Time Expenses (Services &amp; IT Equipment)</li> </ul>	335,200
Total projected expenses for 2020	\$2,572,400
Additional costs incurred (COVID Task Force Meetings)	\$ 259,200



# Modified Service Plan – 4/12/2020

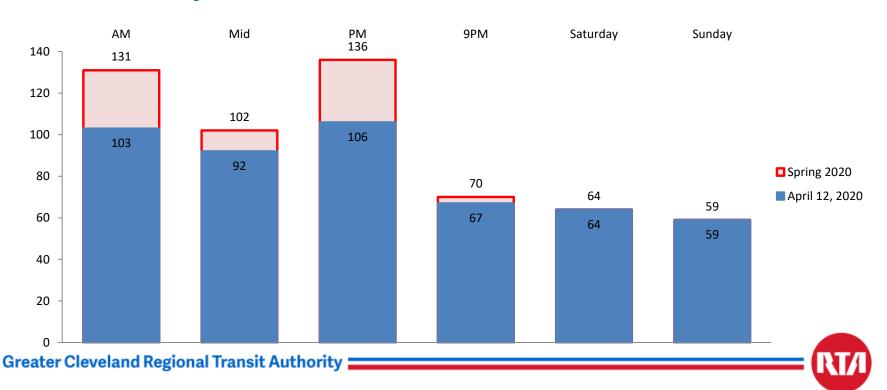
Percent Change From March 8 Service Period to April 12 Service Period						
	Weekday	Saturday	Sunday	XB	Weekly	
Hayden	-19.4%	-6.3%	-5.5%	21.9%	-11.3%	
Rail	-11.0%	0.0%	0.0%	-9.1%	-8.3%	
Triskett	-28.2%	-8.7%	-10.2%	0.0%	-21.4%	
TOTAL	-22.0%	-6.2%	-6.1%	10.2%	-14.8%	

Note: On this spreadsheet, extraboard (XB) pay hours are included in the weekly column but not in

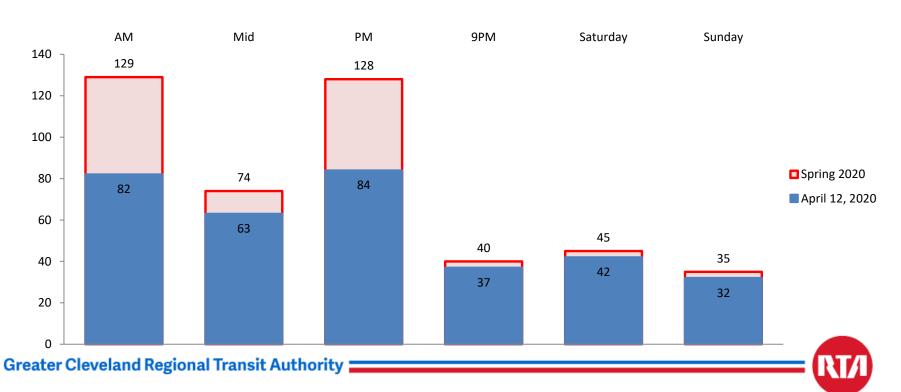
the weekday, Saturday, Sunday columns.



# Hayden Vehicles in Service



## Triskett Vehicles in Service



#### **CARES Act**

- Provides \$2 trillion in support for various industries
  - \$25 billion for public transit
- Allocations based on 2020 Federal Formula Funding:
  - Urbanized Area formula funding: USC 5307
  - Rural Area formula funding: USC 5311
- 100% Federal Share (no local match required)
  - Operating (revenue loss; costs: personnel, services, paratransit, COVID-19)
  - Capital projects for COVID-19
  - No lapse date; monthly draw-downs; use funds expeditiously



#### **CARES Act**

• Public Transit: \$ 25 Billion

• Estimated funding for Greater Cleveland RTA: \$111 Million

	Estimated Increase / (Decrease)
CARES Act	\$111.0M
Decrease in Sales & Use Tax (9	
Decrease in Passenger Fares (2	
Decrease in Investment Income	(0.3M)
COVID-19 Expenses	(2.6M)
Total before expense reductions	(\$4.9M)
Reduction of expenses	22.7M
Total (Reserved for 2021 shortfalls)	\$17.8M

RTA

# Estimated Reduction in Expenses

•	Salaries/Overtime/Payroll	Taxes/Fringes	\$8.7 million
---	---------------------------	---------------	---------------

Service Reductions / Selective Hiring Freeze

• Fuel \$7	2.4 million
------------	-------------

•	Utilities	\$	1.6 milli	on
---	-----------	----	-----------	----


•	Inventory		\$3.	3 million
---	-----------	--	------	-----------

•	Services/Supplies	(Non-COVID related)		\$2.2 million
---	-------------------	---------------------	--	---------------



#### **RTA Actions**

- Enhanced cleaning/disinfecting of vehicles every 24 hrs
- Enhanced disinfecting of all touchable surfaces in all RTA facilities
- Meetings WebEx
- Continuity of Operations Plan (COOP)
- PPE kits to front-line employees
- Working with Health Departments: City, County, State
- Working with Center for Disease Control
- Telecommuting when possible
- Updates posted on Internet
- Local tailors and employees making cloth masks
- Audio messages and signs: reduce spread of coronavirus
- Plexiglass enclosures for booth attendants in Tower City
- Social distancing at all facilities
- Service reduction aligned with ridership needs



#### Comments / Questions

