

Greater Cleveland Regional Transit Authority Ridership Report – April 2020

Summary

- The global COVID-19 pandemic and a stay-at-home order in Ohio during the entire month of April had a significant effect on system-wide ridership
- Trolley and Park-n-Ride services were suspended • effective March 24, affecting the Motorbus mode
- System ridership in April was 926,000, representing 67% fewer riders than in April 2019
 - Average fixed route weekday was 68% lower¹
 - Average fixed route Saturday was 58% lower¹ 0
 - Average fixed route Sunday was 58% lower¹ 0
 - There were the same number of weekdays, Saturdays, and Sundays in April 2020 as in 2019
- Year-to-date ridership through April is 7.7 million, representing 27% fewer riders than through April 2019

Motorbus (MB)

Motorbus ridership in April 2020 was 67% lower than in April 2019

- Average weekday was 68% lower¹
- Average Saturday was 55% lower¹
- Average Sunday was 56% lower¹

Red Line (HR)

Red Line ridership in April 2020 was 66% lower than in April 2019

- Average weekday was 67% lower¹
- Average Saturday was 65% lower¹
- Average Sunday was 62% lower¹

Light Rail (LR)

Light Rail ridership in April 2020 was 77% lower than in April 2019

- Average weekday was 78% lower¹
- Average Saturday was 69% lower¹
- Average Sunday was 67% lower¹

HealthLine (RB)

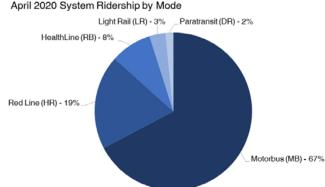
HealthLine ridership in April 2020 was 67% lower than in April 2019

- Average weekday was 68% lower¹
- Average Saturday was 56% lower¹
- Average Sunday was 58% lower¹

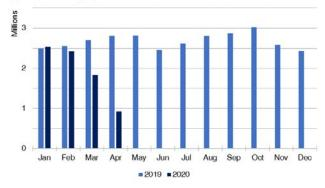
Paratransit (DR)

Paratransit ridership in April 2020 was 70% lower than in April 2019

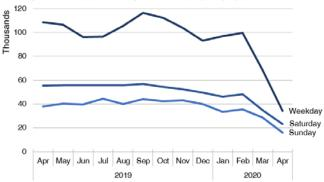
¹ Average ridership by day type does not include atypical days as defined by the FTA for NTD ridership reporting



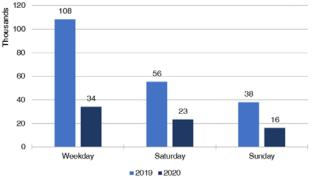




Average Ridership (excluding Paratransit) by Day Type



April Average Ridership (excluding Paratransit) by Day Type



April 2020 System Ridership by Mode