





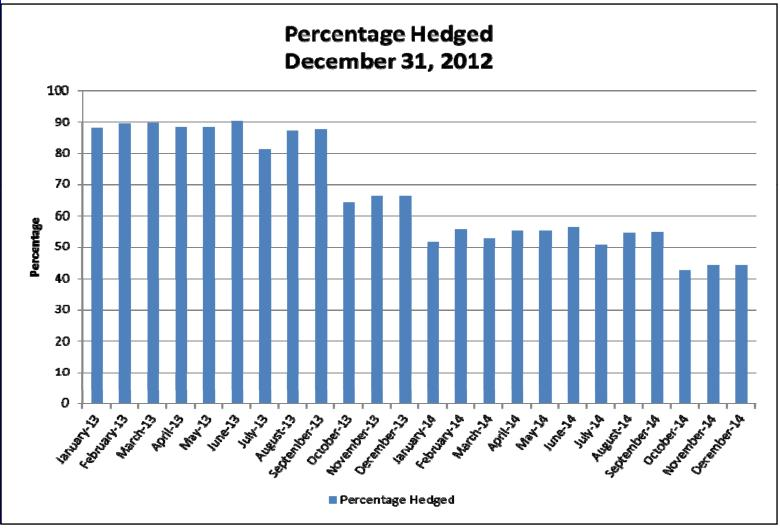
May 14, 2013

Greater Cleveland Regional Transit Authority

Presented by:
Office of Management & Budget
& Procurement

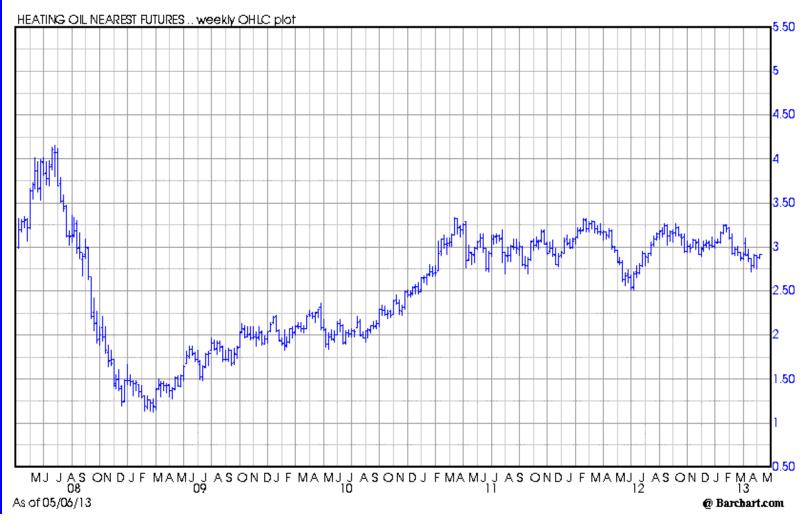


Energy Price Risk Execution Monthly Percentage Hedged



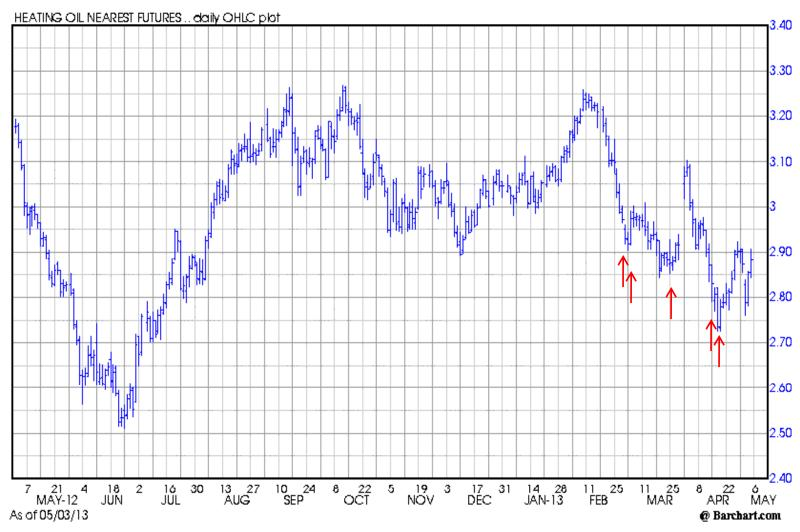


Fuel Price - 5 Year History





Fuel Price - 1 Year History





Buys 2/28 – 3/14

OTCs:

Date	Gallons	Cost	Hedged Year
2/28/13	504,000	\$2.816	2015
3/5/13	504,000	\$2.82	2015

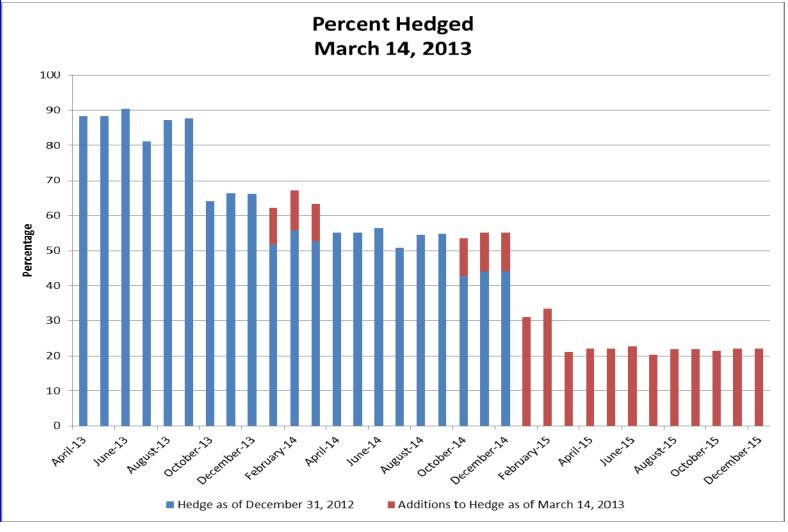
NYMEX Futures:

Date	Gallons	Cost	Hedged Year
2/28/13	84,000	\$2.86	2015
3/5/13	84,000	\$2.94	2014
3/5/13	126,000	\$2.86	2014
3/13/13	42,000	\$2.94	2014

Total of 1,344,000 Gallons



Energy Price Risk Execution Monthly Percentage Hedged





Buys 3/21 – 4/19

NYMEX Futures:

Date	Gallons	Cost	Hedged Year
3/21/13	42,000	\$2.82	2015
3/25/13	126,000	\$2.90	2014
4/12/13	42,000	\$2.80	2015
4/12/13	126,000	\$2.88	2013
4/15/13	126,000	\$2.84	2013
4/17/13	126,000	\$2.77	2014
4/17/13	84,000	\$2.77	2015
4/19/13	126,000	\$2.82	2014
TOTAL	798,000		

Total 2/28 - 4/19 = 2,142,000 Gallons



2012

- Gallons = 4,585,505
- Avg. Price = \$3.1973
- Total Cost = \$14,661,084
- Realized Gain = \$2,108,072
- Net Cost = \$12,553,012
- Net Cost/Gal = \$2.7375
- Budgeted Cost = \$12,803,508
- Savings = \$250,496



2013 Fuel

- 1,518,226 Gallons x \$3.20 = \$4,886,112
- Realized Gain = \$248,528
- Net Cost = \$4,617,584
- Net Cost/Gal = \$3.04
- Savings = \$44,212



2013 Fuel

Month	Realized Gain	Savings
JAN	\$68,583	\$85,264
FEB	\$113,769	(\$12,824)
MAR	\$47,527	\$7,740
APR	\$18,648	(\$35,965)
TOTAL	\$248,528	\$44,212



Realized Gains & Losses

2010 - 2012

- 302 Contracts with Realized Gains = \$8,065,380
- 4 Contracts with Realized Losses = \$6,497
- Average Gain = \$26,339/Contract\$0.627/Gallon

2013

- 38 Contracts with Realized Gains = \$253,648
- 2 Contracts with Realized Losses = \$5,120
- Average Gain = \$6,213/Contract\$0.148/Gallon

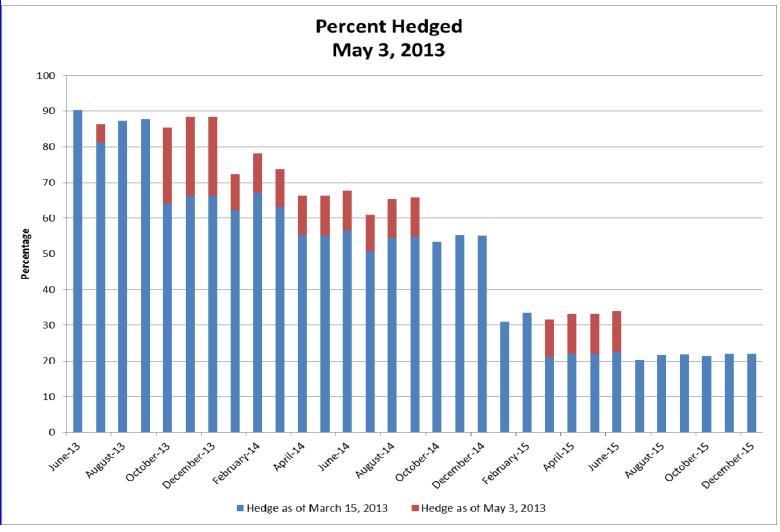


Realized Gains & Losses

Buy Price	Sell Price	Gain/(Loss)
\$2.6867	\$2.8413	\$6,943.20
\$2.932	\$2.8763	(\$2,339.40)
\$2.9425	\$2.8763	(\$2,780.40)



Energy Price Risk Execution Monthly Percentage Hedged







Questions & Answers

Energy Price Risk Management Presentation

Greater Cleveland Regional Transit Authority

Presented by:

Office of Management & Budget &

Procurement