











2021 Tax Budget

Operational Planning & Infrastructure Committee July 14, 2020

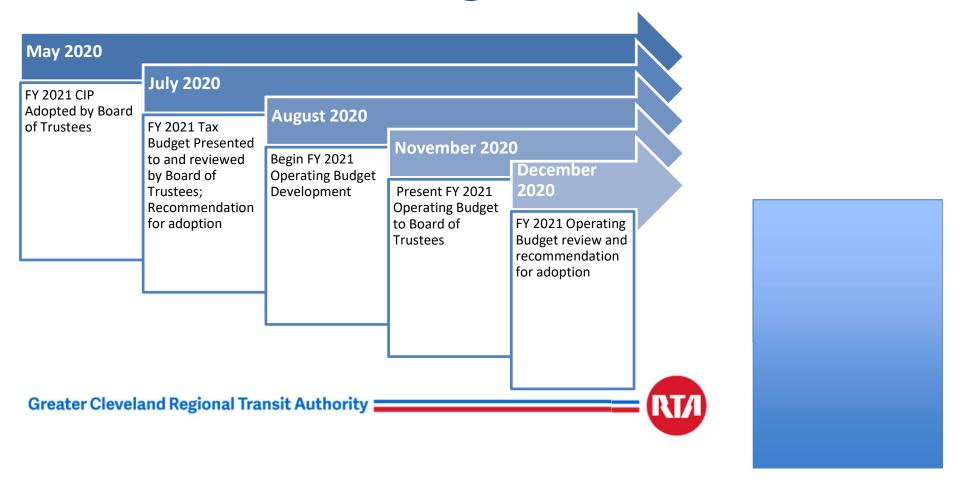
Office of Management & Budget

Agenda

- Budget Schedule
- Economic Assumptions
- 2021 Tax Budget
- Public Hearing



FY 2021 Budget Schedule



2021 Economic Assumptions

• Inflation 2%

• Interest Rates 1.5% - 1.75%

• Federal Assistance (COVID-19) \$0.0

Ridership modest growth

Service Levels slowly restored

• Sales Tax modest growth

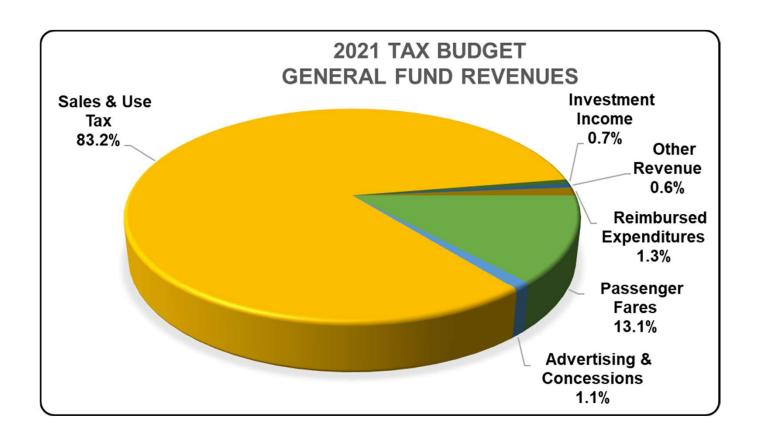
• Wage Increases largely contractual



Revenues

(in Millions)	2019 Actual	2020 Estimate	2021 Tax Budget
Passenger Fares	\$42.79	\$23.62	\$30.46
Sales & Use Tax	212.19	192.04	193.16
Reimbursed Expenditures	25.29	24.52	2.93
Advertising, Investment Income, Other	5.73	5.52	5.52
Total	\$286.00	\$247.50	\$232.07
CARES Act Reimbursement	0.00	111.98	0.00
Total Revenue	\$286.00	\$357.68	\$232.07



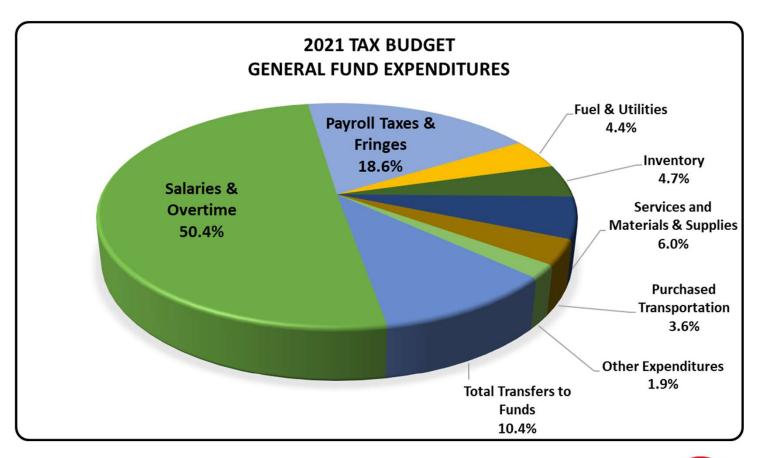




Expenditures

(in Millions)	2019 Actual	2020 Estimate	2021 Tax Budget
Salaries and Overtime	\$134.89	\$141.02	\$143.95
Payroll Taxes & Fringe Benefits	49.58	48.50	52.98
Fuel & Utilities	14.10	12.38	12.41
Inventory	11.23	11.81	13.50
Services, Materials, Supplies	18.52	17.29	17.15
Purchased Transportation	9.18	7.78	10.25
Other Expenditures	4.82	3.97	5.48
Transfers	41.06	33.59	29.67
Total Expenditures	\$283.38	\$276.34	\$285.39







General Fund Balance											
(in Millions)	201	9 Actual	Es	2020 stimate	_	/ariance)20 - 2019)	_	021 Tax Budget	ariance 21 - 2020)	20	22 Plan
Total Revenues	\$	286.00	\$	245.70	\$	(40.30)	\$	232.08	\$ (13.62)	\$	245.08
Salaries Payroll Taxes, Fringes		184.47		189.52		5.05		196.93	7.41		199.63
Non-Personnel Expenses		57.85		53.23		(4.62)		58.79	5.56		59.69
Total Operating Expenses		242.32		242.75		0.43		255.72	12.97		259.32
Transfers to Other Funds		41.06		33.59		(7.47)		29.67	(3.92)		30.87
Total Expenditures		283.38		276.34		(7.04)		285.39	9.05		290.19
Revenues less Expenditures		2.62		(30.64)				(53.31)			(45.11)
Beginning Balance	\$	38.96	\$	41.58	\$	2.62	\$	122.92	\$ 81.34	\$	69.61
Ending Balance before CARES	\$	41.58	\$	10.94			\$	69.61		\$	24.50
CARES Act Funding	\$	-		\$111.98				-			-
Available Ending Balance	\$	41.58	\$	122.92			\$	69.61		\$	24.50

RTA

Projected use of CARES Act Funding

CARES Act Funding	\$ 111.98
2020 Losses	(30.64)
2021 Losses	(53.31)
2022 Losses	(45.11)
Net Loss	(129.06)
Ending Palance 12/2010	41.58
Ending Balance 12/2019	11.50

- Service Redesign & Fare Equity
 Study recommendations
- Labor Stability
- Increase Capital Investments
- Reduce Backlog



Public Hearing



Staff requests that the Operational Planning & Infrastructure Committee recommend the FY 2021 Tax Budget to the Full Board for approval

