











2024 Tax Budget

Operational Planning & Infrastructure Committee July 18, 2023

Office of Management & Budget

Agenda

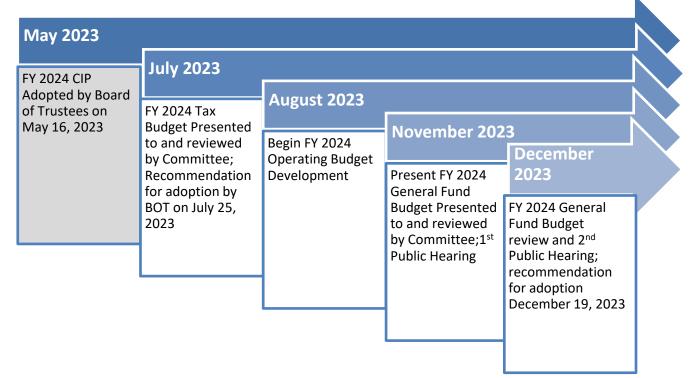
2024 Tax Budget

- Budget Schedule
- Assumptions

Public Hearing



FY 2024 Budget Schedule





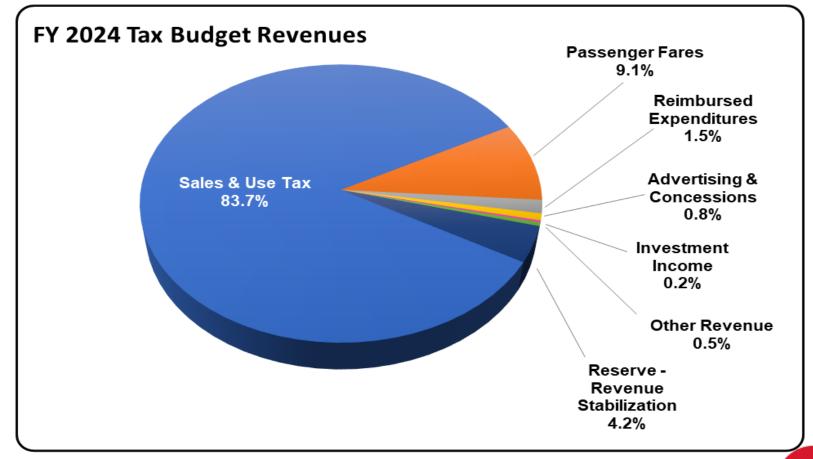
2024 Economic Assumptions

- Inflation 4.5%
- Interest Rates 4.8%
- Ridership modest growth
- Service Levels
 NextGen
- Sales Tax modest growth
- Wage Increases largely contractual

General Fund Revenues

(in Millions)	2024 Tax Budget	2025 Plan	2026 Plan
Passenger Fares	\$29.3	\$29.9	\$30.5
Sales & Use Tax	269.4	274.8	280.3
Reimbursements	5.0	5.0	5.0
Advertising, Investment Income, Other	4.7	4.7	4.7
Transfer From Reserve Fund – Revenue Stabilization	13.5	18.0	19.0
Total Revenues	\$321.9	\$332.3	\$339.5



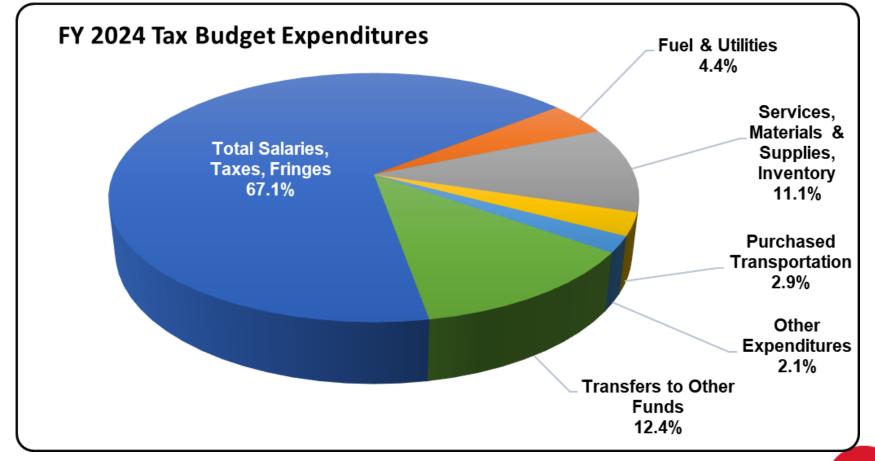


General Fund Expenditures

(in Millions)	2024 Tax Budget	2025 Plan	2026 Plan
Salaries and Overtime	\$161.3	\$168.5	\$167.9
Payroll Taxes & Fringe Benefits	60.2	59.7	59.8
Fuel & Utilities	14.5	14.2	13.5
Inventory	12.6	12.7	12.7
Services, Materials, Supplies	24.2	24.2	24.4
Purchased Transportation	9.7	9.8	9.8
Other Expenditures	6.9	6.9	6.9
Transfers	40.8	35.8	41.9
Total Expenditures	\$330.2	\$331.8	\$336.9

Greater Cleveland Regional Transit Authority





2024 Tax Budget

321.9

289.4

40.8

330.2

34.0

25.7

1.1

332.3

295.9

35.9

331.8

25.7

26.2

1.1

2026 Plan

\$33.7

286.8

19.0

339.5

295.0

41.9

336.9

26.2

28.8

2021 Tax Daaget		
(in Millions)	2024 Tax Budget	2025 Plan
Total Operating Revenues	\$32.5	\$33.0
Total Non-Operating Revenues	275.9	281.3
Transfer from Reserve – Revenue Stabilization	13.5	18.0

Total Revenues

Operating Expenditures

Transfers to Other Funds

Estimated Beginning Balance

Estimated Ending Balance

Estimated Months Reserve

Total Expenditures

Public Hearing



Staff requests that the Operational Planning & Infrastructure Committee recommend the FY 2024 Tax Budget to the Full Board for approval.

