2024-2028 CAPITAL IMPROVEMENT PLAN

INTRODUCTION

Providing cost-effective, safe, clean, and reliable public transportation services depends on the maintenance and upkeep of the Authority's capital assets. The capital-intensive nature of the Authority's operations makes long term financial planning indispensable. In turn though, the ability to fund these capital needs must continually be weighed against the financial resources required to support the regular operations of the Authority.

The 2024-2028 Capital Improvement Plan (CIP) continues the Authority's ongoing process to align available financial resources with programmed capital projects directed towards achieving a State of Good Repair (SOGR) throughout its vehicle fleets, capital assets, and infrastructure. Effective planning helps facilitate this process by providing a framework to schedule capital improvements based on the condition or SOGR of capital assets, the availability of financial resources, and the evaluation of requested capital projects. The process prioritizes capital infrastructure requests and needs and aligns the ongoing capital program with available Federal, State, Local and other funding resources.

The financial demands needed to maintain SOGR is higher than the funding available in each year. A 5-year plan enables the Authority to prioritize the SOGR needs with the available funding.

ORGANIZATION OF THE CAPITAL IMPROVEMENT PLAN

The first year reflects the Board approved RTA Capital and RTA Development Fund budget appropriations for the FY 2024 capital projects. The following four years of the CIP highlight planned, but not yet approved, capital projects. Capital projects and their associated budgets included in these out-years are subject to change based on financial circumstances or revisions of project timelines or priorities.

The planning process for the capital program includes the method for establishing budget appropriation authority and aligning the capital program to the Transportation Improvement Program (TIP) and the State Transportation Improvement Program (STIP). The Capital Improvement Financial Policies and Criteria help focus the plan on the priority areas that guide decision making during the Capital Improvement process. The Financial Capacity section explains Federal, State and Local funding sources and debt management as it relates to the Authority, as well as the impact of capital investment decisions on the Operating Budget.

The final section is devoted to the details of the 2023 Capital Improvement Budget and the four out-years of the overall 2024-2028 CIP. Smaller, locally- funded projects included in the RTA Capital Fund are listed in Department order, while the larger, grant and/or locally funded capital projects included in the RTA Development Fund projects are organized by capital project categories and reflect specific funding sources that support those projects.

CAPITAL ASSETS

The principal share of expenditures planned within the 2024-28 CIP focuses on attaining a State of Good Repair (SOGR) for the Authority's capital assets. Highlights include replacement of the Authority's rail fleet, bus replacement program, an on-going track rehabilitation plan, revenue fare collection system upgrades, bridge rehabilitation, authority-wide improvement programs for heating, ventilation, and air-conditioning (HVAC), pavement, and roofing, and reimbursement of preventive maintenance (PM). The age of the Authority's primary

facilities, including rehabilitations are shown below in Figure 45: Age Distribution of Primary Facility. These facilities are briefly discussed on the following pages.

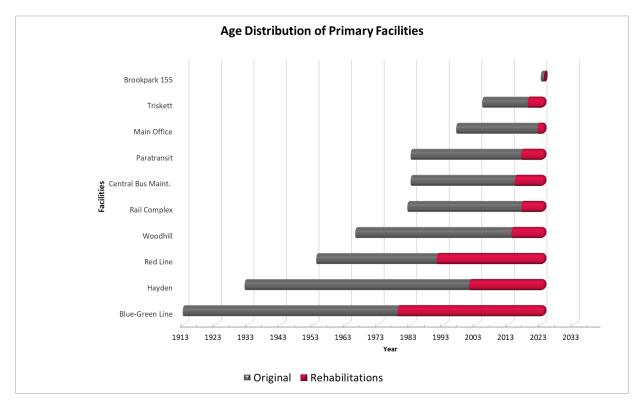


Figure 45: Age Distribution of Primary Facility

FACILITIES

BUS DISTRICT GARAGE FACILITIES

The Authority has two large, active bus district garages:

TRISKETT GARAGE is located at 13405 Lakewood Heights Boulevard. It was originally put into service in 1958 with a new replacement garage opening in 2005 at this location. West side bus service and trolley operations are operated from this garage. FY 2024 will see the replacement of the district's Bus Wash.

HAYDEN GARAGE at 1661 Hayden Avenue, was constructed in 1932 and major additions were implemented in 1952 and 1968. The garage was rehabilitated in 1998. East side bus service and the Health Line operate from this garage. In 2024, the Hayden Garage will undergo replacement of 40' Bus Lifts and installation of a security pivot gate.

CENTRAL BUS MAINTENANCE FACILITY

The Central Bus Maintenance Facility (CBM), at 2500 Woodhill Road, was put into service in 1983 and houses a remanufacturing division, diagnostic center, bus service & maintenance area, and central inventory stores. Various facilities improvements and lift replacements were completed in 2014 and CNG building improvements

were completed in FY 2018. State of good repair (SOGR) projects and safety improvement projects are continuously taking place to improve CBM.

CUSTOMER SERVICE CENTERS

The GCRTA has two Customer Service Centers, one located at the Tower City Rapid Station Rotunda in downtown Cleveland and the other on the first floor of the GCRTA Main Office Building.

MAIN OFFICE BUILDING

The Main Office Building, a renovated warehouse in the downtown Cleveland Warehouse District, located at 1240 West Sixth Street, opened in September of 1997. This facility houses the administrative functions of the Authority and the Authority's Central Communication Center.

PARATRANSIT FACILITY

The Paratransit Facility, at 4601 Euclid Avenue, was completed in 1983 and houses all non-revenue vehicle repair and Paratransit functions including scheduling, dispatching, and Paratransit revenue vehicle repair. In FY 2014, a propane fueling station was installed. In 2024, the Paratransit facility is expected to start the replacement of Bus Lifts.

PASSENGER SHELTERS

There are approximately 1,000 bus shelters throughout the Greater Cleveland area, providing a place to wait for buses. GCRTA currently offers an "Adopt a Shelter" program, providing members of the community to help the authority maintain these shelters. GCRTA also provides over 4,400 parking spaces at 23 rapid stations and Park-N-Ride service out of the city of Strongsville.

RAIL DISTRICT COMPLEX

The Rail District Complex, located at 6200 Grand Avenue, went into service in late 1982. It houses the Rail Headquarters, the Central Rail Maintenance Facility (CRMF), which handles all mechanical, body, and electrical repairs for the rail fleet, the Central Rail Service Building, the RTA Rail Yards, and is the location of the Authority's Transit Police Headquarters.

TRANSIT CENTERS

Transit Centers provide heated customer waiting areas and roadways to allow several bus routes to meet and transfer passengers. RTA has four Transit Centers: Westgate Transit Center, Southgate Transit Center, Parma Transit Center, and Stephanie Tubbs Jones Transit Center.

WOODHILL GARAGE FACILITY

The Woodhill Garage opened in 1966 as a bus garage and remained in service until 1998. It is currently being used as a training facility and houses the Authority's Print Shop operations. In 2024, a Workforce Development Training Space is being added to expand training operations.

BROOKPARK 155 FACILITY

The Brookpark 155 Facility was acquired in 2023. This facility is used to house the west side rail facilities maintenance department. Transit police will move into the facility once renovations are complete.

RAIL SYSTEM

The 2024-28 Capital Improvement Plan (CIP) continues to commit a significant amount of resources towards achieving a State of Good Repair (SOGR) in its Light & Heavy Rail infrastructure including the reconstruction, rehabilitation, and upgrades to train stations, power substations and electrical systems, and train controls.

RIGHT-OF-WAY

RTA owns 65 miles of rail lines used for the operation of its rapid transit system including 27 miles for light rail and 38 miles for heavy rail. The Authority is involved in a multi-year program to prioritize an on-going rail rehabilitation program that will establish SOGR throughout the rail system. The right-of-way of the Rail System includes 63 track bridges, 53 passenger stations, 17 propulsion power substations, overhead electrical catenary wires, signals, switches, and associated rail infrastructure all of which are included in a regular maintenance program to maintain a state of good repair.

Rail System



Figure 46

BLUE, GREEN & WATERFRONT LINES (LIGHT RAIL)

The Blue, Green and Waterfront Lines comprise RTA's Light Rail (LR) system. From the downtown Tower City Station, the Blue and Green lines run on shared track east to Shaker Square, where they separate. From there, the Blue Line follows Van Aken Boulevard to its termination at Warrensville-Center Road, while the Green Line travels along Shaker Boulevard and terminates at Green Road. The Waterfront Line runs from Tower City through the Flats East Bank development area, near First Energy Football Stadium and the Rock and Roll Hall of Fame and terminates at the Muni Parking Lot.

Most of the 27 miles of Light Rail, apart from the 2.2-mile Waterfront Line extension added in 1996, were originally constructed between 1913 and 1920. The Authority's Light Rail System has 35 stations; including three it shares with the Red Line at Tower City, the East 34th/Campus and East 55th Street Stations. The entire Light Rail System, including tracks, infrastructure, and stations were reconstructed between 1980 and 1984.



Figure 47: Jacking Process on the Waterfront Line Bridge

Recent improvements to the Light Rail line have included track installation of guards and retaining walls, Waterfront Line track rehabilitation, and rehabilitation of the Waterfront Line Track Bridge. FY 2024 will see continued reconstruction of the Light Rail track including Fiber Optic installation, signal work and E. 79th Street Station.

RED LINE (HEAVY RAIL)

The RTA's Heavy Rail (HR), or Red Line, runs on joint tracks for 19 miles from its eastern terminal at the Louis Stokes Station at Windermere, located in East Cleveland, through the Tower City Station in downtown Cleveland to its western terminal at Cleveland Hopkins International Airport. There are 18 stations along the line, eight east of downtown, one at Tower City in downtown Cleveland, and nine west of downtown. Fifteen of the Red Line stations were originally constructed between 1954 & 1958. The remaining three stations, including the Line's western terminal at the Cleveland Hopkins Airport, were put into service in 1967. All stations have been upgraded to ADA standards. Overhead Catenary System (OCS) upgrade and replacement is planned to take place during 2024 for the Red Line.

BRIDGES/TUNNELS

The Authority is responsible for the maintenance and inspection of 63 track bridges owned within its right-of-way. This includes four station bridges, eight highway bridges, nine service/access bridges, one transit tunnel, five fly-over bridges on the Red Line, and the ¾ mile long viaduct bridge over the Cuyahoga River. The GCRTA also has joint responsibility for inspecting and maintaining the substructures of 100 city and county highway bridges that span the rail tracks. Many of these bridges were built before 1930 and now require major repairs.

The out-years of the CIP include engineering & design services and reconstruction work on five track bridges: Viaduct bridge, Ambler Strike Protection, Central Rail Maintenance Facility access road, Conrail, and Canal Road.

A track bridge inspection program is incorporated into years 2024, 2026, and 2028 for on-going bridge condition monitoring.

TOWER CITY STATION

The Tower City Station is the downtown station for both Heavy (Red Line) and Light Rail (Blue, Green, and Waterfront Lines) systems. Tower City is the main connection point for the Authority's rail lines. Originally constructed and opened in 1930 for passenger rail service, modified in 1955 to accommodate the Authority's rail services, it was completely reconstructed in the late eighties as part of an overall re-development of the entire Tower City complex. East Portal reconstruction is scheduled to start in the spring of 2024.

REVENUE VEHICLE FLEETS

CONVENTIONAL BUSES

There were 313 vehicles in the GCRTA bus fleet at the end of 2023, identified as follows:

- 9 diesel commuter buses
- 16 sixty-foot articulated CNG bus rapid transit (BRT) vehicles
- 23 sixty-foot articulated diesel buses
- 12 thirty-five-foot diesel trolley buses.
- 29 forty-foot diesel transit buses
- 224 forty-foot CNG buses

The average age of the large bus fleet is 5.5 years. Age distribution of the Authority's large bus fleet is shown in Figure 48: Age Distribution of Bus Fleet. The FTA defines the life of a bus to be the lesser of 12 years or 500,000 miles. Currently, there are no buses in the fleet that are past the useful life benchmark.

The Authority's goal is to replace approximately 1/14th (20 to 25 buses) of its large bus fleet every year and to accommodate any increases in peak vehicle requirements. This hasn't been possible until recent budget years due to the lingering impact of the recession, supply chain issues, and other higher priority capital needs of the Authority. The 2024-28 CIP continues the planned Bus Improvement Program (BIP).

The Bus Improvement Program (BIP) reduces operating maintenance costs, improves the reliability of the fleet, distributes maintenance efforts more evenly, reduces the Authority's vulnerability to large groups of bus defects, and helps to prevents one-time, large purchase bus orders.

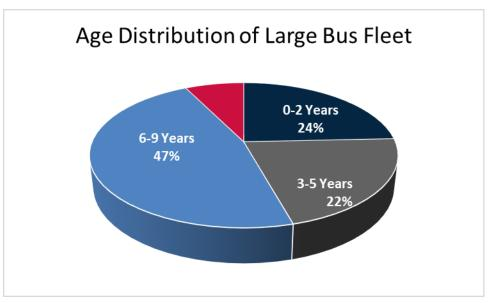


Figure 48: Age Distribution of Bus Fleet

Programmed orders in future years depend upon the availability of non-formula funding and competitive grants. All current and future ordered GCRTA buses are compliant with the Americans with Disabilities Act (ADA) and are equipped with bicycle racks (with the exception of BRT vehicles that allow for in-vehicle storage).

PARATRANSIT BUSES

The Authority's Paratransit Program transports senior citizens and disabled persons on an advanced reservation basis. Including propane fueled vehicles there are 80 ADA compliant, wheelchair-equipped buses in active service in the Paratransit fleet with an average age of 6.5 years at the end of FY 2023. Future replacement plans have a total of 10 vehicles being replaced in 2024 that will reduce the average life of the Paratransit fleet to 4.5 years old.

RAIL VEHICLES

RTA owns a combined seventy-two (72) heavy and light rail vehicles, sixty-six (66) available for its rail operations. The age of the Authority's rail fleet ranges between 39 and 43 years old. The Authority's Light Rail (LR) and Heavy Rail (HR) fleets entered service in 1981 and 1985. The Authority is in the process of replacing both rail fleets.

GCRTA has secured a rail car contractor through a competitive bid process to replace the Heavy Rail Vehicle fleet. The goal is to then follow this procurement up with replacement of the Light Rail fleet so the authority will be running a single fleet of Hybrid High/Low Platform vehicles.

CAPITAL IMPROVEMENT PLANNING CYCLE

The Capital Improvement Planning Cycle is longer than the operating budget process due to the preparation, scope, and cost involved with the projects. Grant-funded projects must be identified well in advance of planned execution so that applications can be filed and approved. Furthermore, construction projects must be preceded by preliminary engineering and design work to determine the scope and specifications of the project.

The Calendar of Events (page 38) depicts the Capital Improvement and Transportation Improvement Program (TIP) planning cycles for the 2024-2028 CIP. The process began in August 2022 when the Office of Management and Budget (OMB) reviewed the budgeting policies and parameters for the Capital Budget and concluded in May 2023 with the Board Adoption of the recommended 2024-2028 CIP followed by submission to Northeast Ohio Area-wide Coordinating Agency (NOACA) for inclusion in the TIP and the State Transportation Improvement Program (STIP).

At the start of the CIP development process, an initial review is done by OMB and various departments to assess the status of projects included in the current year's plan. This review includes evaluation and adjustments with programmed project timelines, assessment of the assets, availability of grant funds, and an inter-departmental review of data and resources required for the upcoming CIP. Meetings are held with the Divisions and Departments that include a review of the information required for capital project requests, clarification of Department and Division requests and an overview of anticipated funding for the upcoming capital budget year.

In February 2023, OMB staff and the Capital Program Working Group (CPWG), consisting of project managers, department directors and other managers, reviewed all submitted requests for consistency with the needs of the Authority's funding availability, the Authority's Long-Range Plan, the current TIP, and the annual strategic planning process. Projects were then prioritized in accordance with RTA's capital priority areas: state of good repair, health & safety, mandates, environmental impact, operating budget impact, and ridership/transit-oriented development. The prioritized projects were then forwarded to the Capital Program Oversight Committee (CPOC) which includes the Executive Management Team. The CPOC was formed to develop and monitor the Capital Program and to authorize the five-year Capital Program with projected grant, local and non-traditional revenue sources. The CPOC reviewed and finalized the recommended Capital Budgets for the CIP. The recommended CIP for 2024-2028 was presented to the Board of Trustees' Operational Planning & Infrastructure Committee in May 2023 for discussion, review, and approval.

TRANSPORTATION IMPROVEMENT PROGRAM (TIP)

The planning cycle for grant-funded projects begins with the development of the Authority's CIP for incorporation into the TIP and STIP. The TIP documents transportation related capital projects within the region for which federal funding is requested. Projects must appear in the TIP and STIP (State Transportation Improvement Program) to receive funding consideration. NOACA is responsible for bi-annually preparing the four-year plan for this area with GCRTA responsible for preparing the transit component of the plan for Cuyahoga County.

The GCRTA Long-Range Plan and its related five-year Strategic Plan guides the CIP and TIP. These plans articulate the future services and areas expected. The Authority's preparation of projects for inclusion in the TIP begins in August when departments request revisions, additions, or deletions to the current year's CIP. The

Budget Calendar of Events reflects the TIP/STIP process and how it corresponds to the Capital Improvement planning cycle.

Revisions to existing projects and/or amendments to add new projects are submitted on a quarterly basis for review and inclusion in the revised TIP/STIP. The budget process culminates when the Board approves the budget and establishes appropriation authority for the upcoming Fiscal Year. With respect to the Capital Budget, appropriation authority varies depending on which of the two Capital Improvement Funds supports the project (RTA Capital or the RTA Development Fund).

CAPITAL BUDGET APPROPRIATIONS

The RTA Capital Fund includes capital projects funded from the Sales & Use Tax revenue. In general, these capital projects are less than \$150,000, have a useful life of less than 5 years, are routine in nature, and usually directly tie to daily operations. This Fund is subdivided into Routine Capital projects, for the acquisition of non-revenue vehicles and equipment, and Asset Maintenance projects, that include minor rehabilitation projects at Authority facilities.

The RTA Development Fund primarily includes capital projects with a value greater than \$150,000, a useful life greater than five years, and includes all the large, multi-year rehabilitation, reconstruction, and expansion projects of the Authority. Projects in this Fund are normally supported through various combinations of Federal and State of Ohio grants, local matches for these grants, or 100% local funds.

Budget authority for both RTA Capital and RTA Development Fund projects are established when the Board of Trustees approves the annual Capital and other Fund Budgets of the Authority. The Board also approves grant applications and the acceptance of awards, which commits the Authority to providing matching funds when grant funds are drawn. Once approved, the Authority may draw against the grant until the project is completed or the time limit on the grant has expired. Grant awards can only fund projects specified in the application unless the grantor agency approves an amendment.

CAPITAL IMPROVEMENT FINANCIAL POLICIES

The Board of Trustees has established a set of financial policies to ensure that adequate funds are regularly invested in maintaining the Authority's capital assets. These policies, which are highlighted in the Budget Guide section, are used as goals for planning and control.

- Capital Improvement Funds shall be used to account for the construction and acquisition of major capital facilities, vehicles, and equipment.
- Projects that are locally funded, smaller, and more routine in nature, generally less than \$150,000, and have a useful life not exceeding five years will primarily be budgeted in the RTA Capital Fund.
- The RTA Development Fund will consist of projects that are larger, greater than \$150,000, and have a useful life greater than five years.
- The Authority will strive to take advantage of all available federal and state grants and other financing programs for capital improvements.
- Items that have a useful life in excess of one year and an acquisition cost in excess of five thousand dollars (\$5,000) are considered to be capital expenditures.
- An amount equivalent to at least 10% of Sales & Use Tax revenues shall be allocated to the Capital Improvement Fund on an annual basis.
- The percent of capital maintenance outlay to capital expansion outlay will be a minimum of 75% and a maximum of 90%.

CAPITAL IMPROVEMENT CRITERIA

Capital project requests for consideration in the 2024-2028 CIP far exceed available resources. As a result, established guidelines are used to prioritize project requests for funding. The following criteria provide a basis for preliminary capital investment decisions:

THE VALUE AND USEFUL LIFE OF THE CAPITAL ASSET

To be included in the Capital Improvement Plan, the asset must have a value of \$5,000 or more and have a useful life exceeding one year. If financed by debt, the useful life should exceed the term of the bond.

THE AGE AND CONDITION OF THE CAPITAL ASSET

Assets that are older and in poor condition generally rank higher on the rehabilitation or replacement list. Specific vehicle rehabilitation or replacement programs have been established for buses, rail cars, and non-revenue vehicles.

THE RELATIVE COST TO THE AUTHORITY FOR THE BENEFIT OBTAINED

Benefits may be measured in terms of avoided cost replacement, or the ability of the improvement to recover the capital investment within a given period.

VALUE ENGINEERING CONSIDERATIONS WITH REGARD TO THE SCHEDULING/ORDER OF PROJECTS

The relationship between projects is an important consideration in the scheduling of construction projects. For example, major rehabilitation to a bridge on a rail line might coincide with a track rehabilitation to achieve economies of scale and avoid a duplication of effort.

PRIORITY AREAS

In addition to the above criteria, all capital projects must relate to one of the following priority areas to be considered for approval. Capital projects that address multiple priority areas have a greater likelihood of approval.

During the 2024-2028 planning cycle, priority areas of the Authority were defined as:

- State of Good Repair (25%) Maintaining the Authority's current 'core business' through investments
 in projects which are necessary in order to operate the existing infrastructure or add an additional
 dimension/mode to existing systems.
- Health and Safety (20%) Ensuring the physical well-being of the Authority's customers, employees, and the general public.
- Mandates (20%) Ensuring compliance with Federal and State mandates such as the Clean Air Act and Americans with Disabilities Act.
- Ridership Transit Oriented Development (15%) Invest in equipment, opportunities for private investment, increased revenues, and encourage partnerships with other organizations. Stimulate the development of current property for the benefit of customer satisfaction to maintain current ridership and attract new customers.

- Operating Budget Impact (15%) Investing in projects that will result in a direct positive impact on reducing operating expenses or improving operational efficiencies of the Authority.
- **Environmental Impact (5%)** Investing in equipment, adapting facilities, or enhancing service infrastructure to support overall environmental benefits such as improved air quality.

Figure 49: Capital Projects by Priority Area reflects the distribution of approved 2024 CIP projects by capital priority area. The largest portion of the 2024 appropriations, \$141.9 million or 92.6%, are for projects included in the State of Good Repair (SOGR) category. This is followed by the other category with \$5.9 million, or 3.8%.

PRIORITY CATEGORIES - Combined	2024	2025	2026	2027	2028	OTALS 024-28
RIDERSHIP	\$ 1.45	\$ 0.45	\$ 0.53	\$ 0.53	\$ 0.53	\$ 3.48
HEALTH & SAFETY	\$ 0.29	\$ 0.29	\$ 0.32	\$ 0.35	\$ 0.33	\$ 1.57
STATE OF GOOD REPAIR	\$ 141.93	\$ 123.88	\$ 98.82	\$ 96.34	\$ 81.47	\$ 542.43
TECHNOLOGIES/EFFICIENCIES	\$ 3.72	\$ 20.32	\$ 24.65	\$ 14.75	\$ 14.60	\$ 78.03
OTHER	\$ 5.87	\$ 32.60	\$ 17.60	\$ 2.10	\$ 2.10	\$ 60.27
SUB-TOTAL: COMBINED CAPITAL	\$ 153.25	\$ 177.53	\$ 141.91	\$ 114.06	\$ 99.01	\$ 685.77

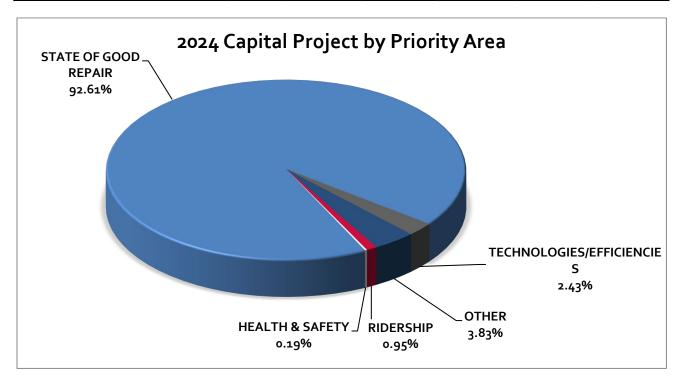


Figure 49: Capital Projects by Priority Area

FINANCIAL CAPACITY

The Authority's capacity to support its ongoing CIP depends on the availability of governmental grants, local matching funds, and the ability to issue bonds. The Authority utilizes debt financing sparingly and only goes out for debt when it is required. The principal outstanding debt for the Authority totaled \$34.4 million in Sales Tax Revenue bonds at the end of 2023, which will require principal and interest payments of \$9.47 million in 2024.

In addition to determining the method of financing for a project, capital investment decisions by the Authority consider a project's impact on operating costs. The operating budget must be capable of supporting any additional costs or be positioned to take advantage of any efficiencies from a capital project.

FEDERAL SOURCES

As reflected in Figure 51: Capital Improvement Revenue by Source, Federal grants provide an estimated \$71.88 million, or 42.76% of the Authority's total 2024 capital improvement revenue stream. Most major Federal grant programs require a local match, normally 20%, though some grant applications require a higher or lower match.

On July 26, 2016, FTA required transit agencies to establish a Transit Asset Management System (TAMS) plan to monitor and manage its assets, improve safety, and increase reliability and performance. Transit agencies must achieve a state of good repair (SOGR) by creating a business model using transit asset condition ratings to guide capital planning decisions and optimize funding resources.

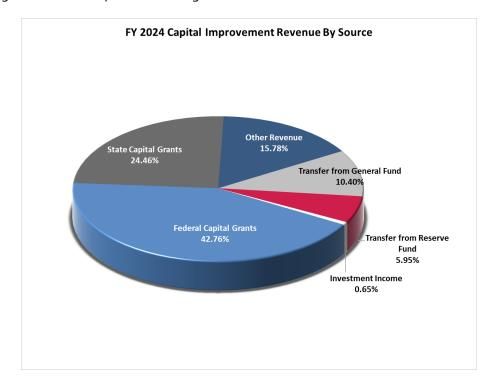


Figure 50

	2022	2023	2024	2025	2026
	Actual	Actual	Budget	Plan	Plan
Transfer from General Fund	\$44.73	\$21.87	\$17.48	\$18.18	\$20.78
Transfer from Reserve Fund	\$10.00	\$10.00	\$10.00	\$10.00	\$10.00
Investment Income	\$2.02	\$5.44	\$1.10	\$1.10	\$1.10
Federal Capital Grants	\$118.67	\$53.68	\$71.88	\$72.39	\$48.22
State Capital Grants	\$3.72	\$0.13	\$41.12	\$66.35	\$45.17
Debt Service Proceeds	\$0.00	\$0.00	\$0.00	\$0.00	\$0.00
Other Revenue	\$13.51	\$0.17	\$26.52	\$34.50	\$25.00
Total Revenue	\$192.65	\$91.28	\$168.10	\$202.52	\$150.27

Figure 51: Capital Improvement Revenue by Source

URBANIZED AREA FORMULA - SECTION 5307

Urbanized Area grants were originally provided under Section 5307 of the Urban Mass Transportation Act of 1964. Resources are allocated to urban areas according to a formula and matched on an 80% federal and 20% local basis. In FY 2024, RTA is anticipating \$36.90 million for capital project.

STATE OF GOOD REPAIR - SECTION 5337

The Section 5337 SOGR grant program favors agencies serving urban areas. In FY 2024, RTA is anticipating \$24.27 million appropriated. The authority's level of funding remains below the actual need to maintain a SOGR.

BUS & BUS FACILITIES - SECTION 5339

Section 5339 grant funding is a smaller formula award that provides additional capital funding for the replacement, rehabilitation, purchase of buses and related equipment, and the construction of bus-related facilities. In FY 2024, GCRTA expects to receive funding for this award in the amount of \$2.53 million.

NON-TRADITIONAL FEDERAL SOURCES

Non-traditional federal awards, including competitive and earmark grants, are beyond the scope of the previously discussed programs, but are impacted by the FTA legislation.

The Authority remains successful in competing for, and being awarded, non-traditional/competitive awards. These provide the necessary resources for a number of important capital projects. The Authority will continue to seek and submit applications for needed SOGR capital projects as non-traditional/competitive grant awards become available.

The Authority was awarded non-traditional funding for several projects under the proposed 2024-2028 CIP. FTA awarded GCRTA \$130 million in Rail Vehicle Replacement funding through its Infrastructure Investment and Jobs Act (IIJA), \$3.2 million in Low or No Emission Funding to purchase replacement CNG-fueled buses, \$15.2 million in Congestion Mitigation Air Quality (CMAQ), \$722,936 to fund Enhanced Mobility of Seniors and Individuals with Disabilities (Section 5310) and \$7.2 million in Surface Transportation Block Grants (STBG). The capital funding from non-traditional federal source grants is used to support years' worth of unfunded programmed capital projects identified in the CIP.

STATE SOURCES

Administered through the Ohio Department of Transportation (ODOT), the State contributes up to one-half of the local match portion of federal grant programs. The authority has been awarded various competitive grants through ODOT and Ohio EPA including Ohio Transit Preservation Partnership Program (OTP2), Urban Transit Program (UTP), and Diesel Emission Reduction Grant (DERG) grant awards. Recently it has focused on contributions that are project-specific rather than for local match, and it utilizes available federal rather than state awards.

In FY 2023, GCRTA received \$4.0 million through ODOT's Urban Transit Program (UTP), which will purchase replacement CNG-fueled buses, as well as \$12.4 million for replacement rail vehicles and \$200,000 for Electric Vehicle Planning through the Ohio Public Transit Partnership Program (OTP2). In future years, the Authority will

continue to submit applications to the State in support of the multi-year bus improvement and track reconstruction programs.

LOCAL SOURCES

The Capital Improvement Budget requires local resources to support the match for most grant-funded projects, as well as support 100% locally funded projects in both the RTA Capital and RTA Development Funds. In FY 2023, the combined local contribution for the Authority's capital program of \$17.5 million is sourced from two transfers included within the General Fund.

DEBT MANAGEMENT

Although major capital improvements are mostly funded by federal and state capital grants, the Authority is required to pay a percentage of most grant-funded projects from its own local sources. Debt sales are used for this purpose as well as to pay for major 100% locally funded projects. In FY 2019 Sales Tax Revenue Bonds (RB) were issued for \$30.0 million in new debt. In August 2021, the Authority used \$57.7 million of its sales tax revenue to retire a portion of its outstanding debt. FY2024 is estimated to begin with a principal outstanding debt of \$34.4 million and all outstanding debt will be paid off in 2030.

DEBT LIMITATIONS

As a political subdivision of the State of Ohio, Ohio law permits the Authority to issue both un-voted and voted General Obligation (GO) bonds. In the past, only un-voted general obligation bonds were issued. As the name implies, un-voted debt is issued without the vote of the electorate, within the limitations provided under state law. General Obligation bonds are secured by a pledge of the 'full faith and credit' of the Authority, which is backed by the power to levy and collect ad valorem property taxes. Current debt obligations do not require the use of ad valorem property taxes to pay debt service but are supported by the Authority's sales tax revenue.

Debt Series	Series	201	4 A	Series	20)15	Series	20	016	Series	20	19		Total	Deb	ot
	Principal		Interest	Principal		Interest	Principal		Interest	Principal		Interest	T	otal Principal	Т	otal Interest
FY 2024	\$ 1,690,000.00	\$	137,700.00	\$ 3,885,000.00	\$	611,750.00	\$ 1,315,000.00	\$	283,000.00	\$ 1,105,000.00	\$	449,000.00	\$	7,995,000.00	\$	1,481,450.00
FY 2025	\$ 1,740,000.00	\$	87,000.00	\$ 4,075,000.00	\$	417,500.00	\$ 1,380,000.00	\$	217,250.00	\$ 1,160,000.00	\$	393,750.00	\$	8,355,000.00	\$	1,115,500.00
FY 2026				\$ 4,275,000.00	\$	213,750.00	\$ 1,445,000.00	\$	148,250.00	\$ 1,215,000.00	\$	335,750.00	\$	6,935,000.00	\$	697,750.00
FY 2027							\$ 1,520,000.00	\$	76,000.00	\$ 1,275,000.00	\$	275,000.00	\$	2,795,000.00	\$	351,000.00
FY 2028										\$ 1,340,000.00	\$	211,250.00	\$	1,340,000.00	\$	211,250.00
FY 2029										\$ 1,405,000.00	\$	144,250.00	\$	1,405,000.00	\$	144,250.00
FY 2030										\$ 1,480,000.00	\$	74,000.00	\$	1,480,000.00	\$	74,000.00
Total	\$ 3,430,000.00	\$	224,700.00	\$ 12,235,000.00	\$	1,243,000.00	\$ 5,660,000.00	\$	724,500.00	\$ 8,980,000.00	\$	1,883,000.00	\$	30,305,000.00	\$	4,075,200.00
Total Debt		\$	3,654,700.00		\$	13,478,000.00		\$	6,384,500.00		\$	10,863,000.00			\$	34,380,200.00

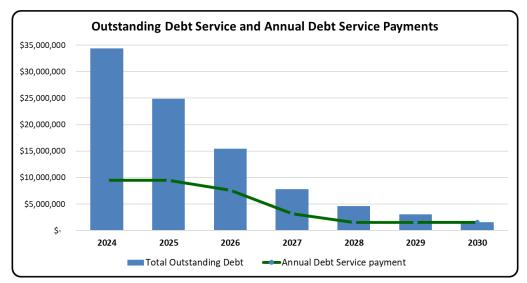


Figure 52: Outstanding Debt Service & Annual Debt Service Payments

THERE ARE THREE LIMITATIONS RELATED TO THE AUTHORITY'S ABILITY TO ISSUE GENERAL OBLIGATION DEBT:

- Section 306.40 of the Ohio Revised Code limits the principal amount of bonds that are supported by property taxes to 5% of the assessed valuation within the Authority's territory. The assessed valuation of property within Cuyahoga County applicable to the GCRTA at the end of 2023 of \$35.1 billion limits the amount of available debt to \$1.76 billion. This limitation is not currently very restrictive to the Authority in view of the large dollar limit and its applicability only to debt supported by property taxes.
- principal and interest payments on the Authority's unvoted general obligation bonds to one-tenth of one percent (0.1%) of the assessed valuation. Based on the assessed valuation of \$35.1 billion, annual debt servicing capacity would be close to \$35.1 million. This provision applies to all debt issued by the Authority and is the most restrictive of the limitations, though it exceeds current debt payment levels.
- 3. The third constraint derives from both the Ohio Constitution and the Ohio Revised Code. Article XII, Section 11, of the Constitution requires that any political subdivision incurring debt must provide for the levying of taxes sufficient to pay principal and interest on that debt. Section 2 of the same Article and Section 5705.02 of the Ohio Revised Code limits to ten mills (one mill equals \$1 of tax for each \$1,000 of assessed valuation) for the amount of taxes that may be levied without a vote of the citizens.

This 'indirect' limit on un-voted debt prohibits the county and all political subdivisions from jointly levying property taxes above ten mills without a vote of the people. Thus, the ability of the Authority to issue un-voted general obligation debt is 'shared' with overlapping political subdivisions. As these entities issue debt subject to the 10-mill limitation, the amount of room available for other subdivisions' debt is reduced. Political subdivisions

include Cuyahoga County, various municipal corporations, school districts, and townships within the taxing district.

At 8.6391 mills, total outstanding debt issued by various public entities within the County exceeds the un-voted ten-mill limit, restricting the Authority's ability to issue any General Obligation Bonds. The Authority's ability to issue more general obligation debt remains limited under the third constraint, in that the total outstanding debt issued as of year-end 2023 by various public entities within the County exceeds the un-voted ten-mill limit.

OPERATING IMPACTS

A benefit of considering the Operating and Capital Budgets concurrently is the ability to gauge the impact of Capital Improvement decisions on the Operating Budget. Financial requirements and programmed activities within the Authority's capital program will impact the 2024 Operating Budget in a number of ways:

- The Trustees' commitment to balancing Sales & Use Tax revenues between the Capital Improvement Fund and supporting operation needs. The estimated transfers to Capital Fund during FY 2024 are \$17.5 million.
- In tandem with increased capital requirements to achieve a SOGR, the challenges with securing needed
 grant award funds from federal, state and other intergovernmental agencies places continual pressure
 on the General Fund to contribute increasingly significant amounts of financial resources to the Capital
 Improvement Fund.
- Estimated debt service and interest payments of \$9.47 million will require a General Fund transfer to the Bond Retirement Fund to offset the debt in FY 2024, further limiting the amount available for operating expenditures.
- Some Operating Budget expenditures, primarily personnel costs, are incurred in support of ongoing capital construction projects. Eligible costs are reimbursed to the General Fund as revenue from the RTA Development Fund.
- Formula grant funds are eligible to reimburse preventive maintenance (PM) activities with the Operating Budget.
- The capital program helps to maintain the Authority's capital assets in a state of good repair that
 facilitates improved delivery of transportation services and helps to reduce maintenance costs incurred
 in the operating budget.
- Daily activities within the FY 2024 General Fund or Operating Budget are supported by \$4.03 million of budget appropriation for various capital projects included within the RTA Capital Fund. These generally include smaller (less than \$150,000) equipment & non-revenue vehicle purchases and facilities maintenance activities and are exclusively supported by local funds from Sales & Use Tax revenue.

CAPITAL PROJECT CATEGORIES

The combined 2024-2028 Capital Improvement Plan (CIP) totals \$686.80 million of capital budget appropriations over the five-year plan in eight capital project categories:

- 1. Bus Garages
- 2. Buses
- 3. Equipment & Vehicles
- 4. Facilities Improvements
- 5. Other Projects
- 6. Preventive Maintenance/Operating Reimbursements (PM/OR)
- 7. Rail Projects
- 8. Transit Centers

For the approved 2024 CIP, four categories comprise 88.17% of the combined \$146.3 million capital budget appropriations. Rail Car Replacement Program represents 29.05%, Rail Projects represent 26.62% followed by Facility Improvements at 16.74%. Buses represent 15.77%. A detailed breakdown is contained within Figure 45: Age Distribution of Primary Facility and Figure below.

2024 - 2028 (_	ED CAPI		ROVEME	NT PLA	N
PROJECT CATEGORY	2024	2025	2026	2027	2028	TOTAL 2024-2028
Bus Garages	\$3.9	\$0.0	\$2.2	\$0.5	\$0.0	\$6.6
Buses	\$23.1	\$23.1	\$23.1	\$23.2	\$23.2	\$115.7
Equipment & Vehicles	\$5.2	\$21.6	\$26.0	\$16.2	\$16.0	\$85.1
Facilities Improvements	\$24.5	\$13.8	\$26.6	\$13.9	\$7.1	\$85.8
Other Projects	\$5.9	\$33.3	\$18.3	\$2.8	\$2.8	\$63.2
Preventive Maint./Oper. Reimb.	\$1.0	\$1.7	\$5.3	\$6.0	\$13.0	\$27.0
Rail Car Program	\$42.5	\$34.5	\$20.5	\$13.8	\$14.3	\$125.5
Rail Projects	\$38.9	\$49.2	\$27.6	\$37.3	\$22.2	\$175.2
Transit Centers	\$1.3	\$0.3	\$0.4	\$0.4	\$0.4	\$2.7
TOTALS	\$146.3	\$177.5	\$149.9	\$114.1	\$99.0	\$686.8

Figure 53: Capital Projects by Category

RTA CAPITAL FUND

The RTA Capital Fund supports smaller capital projects and includes routine expenditures. Projects within this fund are generally less than \$150,000 and have a useful life not exceeding five years. The RTA Capital Fund is 100% locally funded, almost exclusively through transfers of Sales & Use Tax revenue from the Operating Budget. Items included in the RTA Capital Fund are divided in two categories:

Routine Capital, which includes the acquisition of non-revenue vehicles and small equipment.

• Asset Maintenance, which covers small rehabilitation projects to maintain the Authority's existing assets.

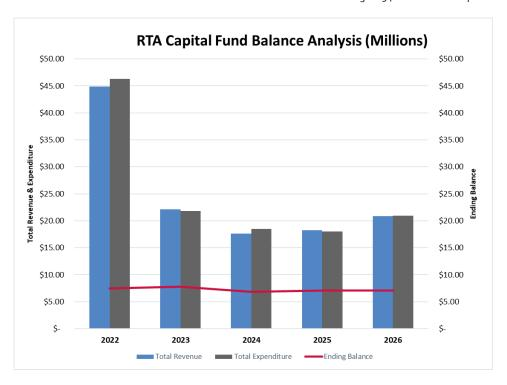
Figure 54: Trend RTA Capital Balance shows the annual fund balance for the RTA Capital Fund. Other than a small amount of investment income, the main source of revenue is the Sales & Use Tax revenue transfer from the General Fund to the RTA Capital Fund. Anticipated revenue in FY 2024 will include \$17.5 million of programmed transfers from the General Fund and investment income is budgeted at \$100,000.

Budgeted FY 2024 expenditures within the RTA Capital Fund include \$2.3 million for Asset Maintenance, \$1.7 million for Routine Capital, and a \$14.5 million transfer into the RTA Development Fund for use on providing the local match on grant awards and 100% locally funded projects.

RTA Routine Capital Balance Analysis

	-			-		
	FY 2022	FY 2023	FY 2023	FY 2024	FY 2025	FY 2026
	Actual	Budget	Actual	Budget	Plan	Plan
Revenues						
Investment Income	\$ 141,345	\$ 65,000	\$ 232,400	\$ 100,000	\$ 100,000	\$ 100,000
Transfer from General Fund	44,725,757	21,866,868	21,866,868	17,483,041	18,180,958	20,775,939
Total Revenue	44,867,102	21,931,868	22,099,268	17,583,041	18,280,958	20,875,939
Expenditures						
Capital Outlay						
Asset Maintenance	1,390,887	2,410,000	1,081,292	2,310,000	2,410,000	2,310,000
Routine Capital	1,677,277	1,637,734	1,198,712	1,718,921	1,627,524	1636353
Total Capital Outlay	3,068,164	4,047,734	2,280,004	4,028,921	4,037,524	3,946,353
Other Capital Expenditures						
Transfer to RTA Development Fund	43,228,465	19,500,000	19,500,000	14,500,000	14,000,000	17,000,000
Total Other Capital Expenditures	43,228,465	19,500,000	19,500,000	14,500,000	14,000,000	17,000,000
Total Expenditures	46,296,629	23,547,734	21,780,004	18,528,921	18,037,524	20,946,353
Net Increase (Decrease)	(1,429,527)	(1,615,866)	319,264	(945,880)	243,434	(70,414)
Beginning Balance	8,921,215	7,491,688	7,491,688	7,810,952	6,865,072	7,108,506
Projected Ending Balance	\$ 7,491,688	\$ 5,875,822	\$ 7,810,952	\$ 6,865,072	\$ 7,108,506	\$ 7,038,092

Figure 54: RTA Routine Capital Balance Analysis



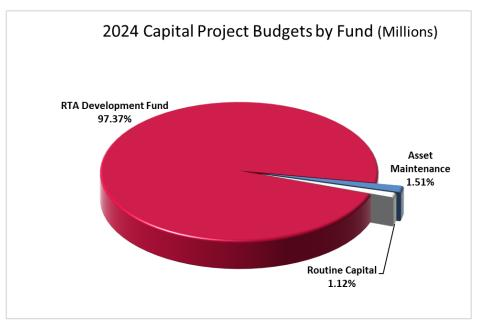


Figure 55: Capital Budget by Fund Distribution

ASSET MAINTENANCE PROJECTS

Asset Maintenance consists of locally funded projects that maintain, repair, or rehabilitate facilities of the Authority. These include projects of smaller scope, duration, and expense than those included in the RTA Development Fund. These projects are normally completed within less than a year, costs generally not exceeding \$150,000, and a useful life of less than five years.

The FY 2024 budget appropriation for Asset Maintenance projects is \$2.3 million, representing 1.58% of the overall FY 2024 CIP budget as represented in Figure 55: Capital Budget by Fund Distribution. Most of the projects are within two organizational areas of the Authority: Engineering & Project Development and Asset & Configuration Management. Engineering & Project Development is responsible for coordinating larger construction-related asset maintenance projects throughout the entire Authority. Asset and Configuration Management focuses on operation, passenger, and administrative facility projects. The remaining budgeted projects within Asset Maintenance are for location specific facilities projects focused on energy efficiency throughout the Authority or in the Asset Maintenance Contingency project for unanticipated facilities improvements needed throughout the year.

GREATER CLEVELAND REGIONAL TRANSIT AUTHORITY 2024 - 2028 CAPITAL IMPROVEMENT PLAN

RTA CAPITAL FUND

	Δ9	SET MAIN	ITENANCE	(FACILITIE	S) PROJEC	TS		
	Ac	Project	2024	2025	2026	2027	2028	2024-28
	Department / Project Name	Number	Plan	Plan	Plan	Plan	Plan	Total
33	Asset & Configuration Mgt.			1 10111				
	Administration Facilities Maint. Pool	P32335199	\$50,000	\$50,000	\$50,000	\$50,000	\$50,000	\$250,000
	Elevator/Escalator Maintenance Pool	P32335209	\$250,000	\$250,000	\$250,000	\$250,000	\$250,000	\$1,250,000
	Operating Facilities Maintenance Pool	P32335XX9	\$100,000	\$100,000	\$100,000	\$100,000	\$100,000	\$500,000
	Passenger Facilities Maintenance Pool	P32335XX9	\$100,000	\$100,000	\$100,000	\$100,000	\$100,000	\$500,000
	Bus Districts Lift Rebuilds/Rehab's	P47395199	\$10,000	\$10,000	\$10,000	\$10,000	\$10,000	\$50,000
			\$510,000	\$510,000	\$510,000	\$510,000	\$510,000	\$2,550,000
<u>57</u>	Programming & Planning							
	Transit Waiting Environment	P28575099	\$50,000	\$50,000	\$50,000	\$50,000	\$50,000	\$250,000
	Thrive 105 Transit Enhancements	P28575XX9	\$100,000	\$100,000	\$100,000	\$100,000	\$100,000	\$500,000
			\$150,000	\$150,000	\$150,000	\$150,000	\$150,000	\$750,000
<u>80</u>	Engineering & Project Dev.							
	Facilities - ADA Projects	P32805X49	\$150,000	\$150,000	\$150,000	\$150,000	\$150,000	\$750,000
	Passenger Facilities Maint. Pool	P32805399	\$330,000	\$330,000	\$330,000	\$330,000	\$330,000	\$1,650,000
	Operating Facilities Maint. Pool	P32805499	\$470,000	\$470,000	\$470,000	\$470,000	\$470,000	\$2,350,000
			\$950,000	\$950,000	\$950,000	\$950,000	\$950,000	\$4,750,000
<u>67</u>	OFFICE OF MGT. & BUDGET							
	Energy Retrofits	P32675139	\$0	\$100,000	\$0	\$100,000	\$0	\$200,000
	Asset Maintenance Contingency	P49995059	\$700,000	\$700,000	\$700,000	\$700,000	\$700,000	\$3,500,000
			\$700,000	\$800,000	\$700,000	\$800,000	\$700,000	\$3,700,000
TO	TAL ASSET MAINTENANG	CE	\$2,310,000	\$2,410,000	\$2,310,000	\$2,410,000	\$2,310,000	\$11,750,000

Figure 56

ROUTINE CAPITAL PROJECTS

This category includes the purchase of vehicles and equipment, where the cost is between \$5,000 and \$150,000 and has a useful life between one and five years. The Routine Capital projects are to be fully committed, if not expensed, within the calendar year.

As indicated in Figure 57, the budget appropriation for Routine Capital projects accounts for \$1.72 million, or 1.17%, of the 2024 CIP Budget. The greatest portion of the FY24 budget appropriation for Routine Capital projects is within the Operations Division, which has \$350,000 programmed for the non-revenue vehicle replacement program. There is \$215,000 for technology related equipment replacement, \$205,000 for Security Improvements, \$70,000 for office equipment/furniture, and the remaining contingency.

GREATER CLEVELAND REGIONAL TRANSIT AUTHORITY 2024 - 2028 CAPITAL IMPROVEMENT PLAN RTA CAPITAL FUND

	į.	ROUTINE C	APITAL (EQ	UIPMENT)	PROJECT	S		
		Project	2024	2025	2026	2027	2028	2024-28
	Department / Project Name	Number	Plan	Plan	Plan	Plan	Plan	Total
31	Paratransit							
	Rail District Equipment Pool	P47320249	\$0	\$0	\$0	\$0	\$0	\$0
			\$0	\$0	\$0	\$0	\$0	\$0
<u>34</u>	Transit Police							
	Security Improvements Pool	P44340109	\$205,000	\$205,000	\$205,000	\$205,000	\$205,000	\$1,025,000
	TP Protective Gear & Equipment	P49340209	\$0	\$0	\$0	\$0	\$0	\$0
	Taser Replacement Program	New	\$0	\$0	\$0	\$0	\$0	\$0
			\$205,000	\$205,000	\$205,000	\$205,000	\$205,000	\$1,025,000
35	Service Management							
	Equip/Furniture Pool	New	\$70,000	\$70,000	\$70,000	\$70,000	\$70,000	\$350,000
			\$70,000	\$70,000	\$70,000	\$70,000	\$70,000	\$350,000
39	Fleet Management							
	Non-Revenue Vehicle Imp. Program	P46390209	\$350,000	\$350,000	\$350,000	\$350,000	\$350,000	\$1,750,000
	Fleet Management Equipment Pool	P47390449	\$0	\$0	\$0	\$0	\$0	\$0
			\$350,000	\$350,000	\$350,000	\$350,000	\$350,000	\$1,750,000
<u>46</u>	Hayden District							
	Hayden District Equipment Pool	P47460169	\$0	\$0	\$0	\$0	\$0	\$0
			\$0	\$0	\$0	\$0	\$0	\$0
<u>49</u>	Triskett District							
	Triskett District Equipment Pool	P47490159	\$0	\$0	\$0	\$0	\$0	\$0
			\$0	\$0	\$0	\$0	\$0	\$0
	ESMS Implementation Support	New	\$0	\$0	\$50,000	\$50,000	\$0	\$100,000
			\$0	\$0	\$50,000	\$50,000	\$0	\$100,000
<u>61</u>	Information Technology							
	IT Systems Development Pool	P42611209	\$130,000	\$130,000	\$150,000	\$150,000	\$150,000	\$710,000
	PC Replacement Program	P42611309	\$50,000	\$50,000	\$50,000	\$50,000	\$50,000	\$250,000
	Laser Printer Replacement Program	P42610299	\$35,000	\$35,000	\$45,000	\$45,000	\$45,000	\$205,000
			\$215,000	\$215,000	\$245,000	\$245,000	\$245,000	\$1,165,000
<u>62</u>	SUPPORT SERVICES							
			\$0	\$0	\$0	\$0	\$0	\$0
			\$0	\$0	\$0	\$0	\$0	\$0
<u>67</u>	OFFICE OF MGT. & BUDGET							
	Routine Capital Contingency	P49990159	\$500.000	\$500,000	\$500,000	\$500.000	\$500.000	\$2,500,000
	, , ,		\$500,000	\$500,000	\$500,000	\$500,000	\$500,000	\$2,500,000
							,	
T	OTAL ROUTINE CAPITA	L ′	\$1,340,000	\$1,340,000	\$1,420,000	\$1,420,000	\$1,370,000	\$6,890,000
	TA CAPITAL FUND TOT		\$1,340,000	\$1,340,000	\$1,420,000	\$1,420,000	\$1,370,000	\$6,890,000

Figure 57

RTA DEVELOPMENT FUND

The Authority's Capital Improvement Funds are used to account for the acquisition, construction, replacement, repair, and renovation of major capital facilities and equipment. The RTA Development Fund is the larger capital fund that includes rehabilitation & expansion projects that are greater than \$150,000 and have a useful life of more than five years. This Fund is primarily, but not exclusively, supported through federal grant awards providing usually 80% of the project funds with a 20% local match.

Federal Capital grants received by the Authority usually require local match funds, normally 20%, to be set aside and available for Capital Improvement projects. During the budget process, local match requirements, as well as potential locally funded projects, are reviewed. Resources to fund these are provided through Sales & Use Tax contributions transferred from the RTA Capital Fund, available proceeds from debt sales, and investment income. Investment income is projected at \$1.0 million in 2024.

In 2023, \$19.5 million was transferred from the RTA Capital Fund to the RTA Development Fund to provide the local match and cover other locally funded expenditures within the RTA Development Fund. The transfer is anticipated to decrease to \$14.5 million for FY 2024.

RTA Development Fund Balance Analysis

•				•		
	FY 2022	FY 2023	FY 2023	FY 2024	FY 2025	FY 2026
	Actual	Budget	Actual	Budget	Plan	Plan
Revenues						
Federal / State Revenues						
Federal Capital Grants	\$ 37,378,379	\$ 64,062,635	\$ 53,677,554	\$ 71,876,582	\$ 72,393,400	\$ 48,219,950
Federal Assistance	81,293,421	-			-	-
State Capital Grants	3,718,546	19,336,598	128,200	41,116,997	66,345,747	45,170,747
Total Federal / State Revenues	122,390,346	83,399,233	53,805,754	112,993,579	138,739,147	93,390,697
Other Revenue						
Investment Income	1,883,389	200,000	5,204,465	1,000,000	1,000,000	1,000,000
Other Revenue	13,513,332	24,225,000	174,937	26,520,794	34,500,000	25,000,000
Total Other Revenue	15,396,721	24,425,000	5,379,402	27,520,794	35,500,000	26,000,000
Transfers						
Transfer from RTA Routine Capital Fund	43,228,465	19,500,000	19,500,000	14,500,000	14,000,000	17,000,000
Transfer from Reserve Fund	10,000,000	10,000,000	10,000,000	10,000,000	10,000,000	10,000,000
Total Transfers	53,228,465	29,500,000	29,500,000	24,500,000	24,000,000	27,000,000
Total Revenue	191,015,532	137,324,233	88,685,156	165,014,373	198,239,147	146,390,697
Expenditures						
Capital Outlay						
Capital Outlay - Development Fund	41,096,925	135,930,660	71,451,754	142,245,993	173,495,767	145,965,697
Total Capital Outlay	41,096,925	135,930,660	71,451,754	142,245,993	173,495,767	145,965,697
Other Capital Expenditures						
Federal Assistance	81,293,421	-	-	-	-	-
Total Other Capital Expenditures	81,293,421	=	-	-	-	<u> </u>
Total Expenditures	122,390,346	135,930,660	71,451,754	142,245,993	173,495,767	145,965,697
Net Increase (Decrease)	68,625,186	1,393,573	17,233,403	22,768,380	24,743,380	425,000
Beginning Balance	139,604,021	208,229,207	208,229,207	225,462,610	248,230,990	272,974,370
Projected Ending Balance	\$ 208,229,207	\$ 209,622,780	\$ 225,462,610	\$ 248,230,990	\$ 272,974,370	\$ 273,399,370
		-	•	-	•	•

Figure 58

Figure 58 presents the fund balance analysis for the RTA Development Fund. The balance typically fluctuates depending upon new debt service issuances, receipt of a competitive non-formula grant award, and scheduled construction activities for the year. The authority does not plan any new bond issuance in the foreseeable future.

FY 2024 is expected to begin with a fund balance of \$225.4 million and end at \$248.2 million. The budget is set up where revenue will outpace expenses leading to an increase in ending balance.

Federal funding resources flow into the Authority through the FTA grant funds. When grant-funded capital improvements are made, funds are paid to the Authority from the federal government via wire transfer. Payments to vendors are then paid from the Authority, and the assets acquired are accounted for in the capital funds. A similar process is in place to draw down state grant funds.

As reflected in the fund balance statement, Figure 58, various funding sources including federal capital grants, state capital grants, and 100% local funds will help support expected expenditures of \$142.2 million in 2024. Of note, the expenditures within the Fund Balance Analysis are presented on a cash basis and represent estimates of the actual cash flow.

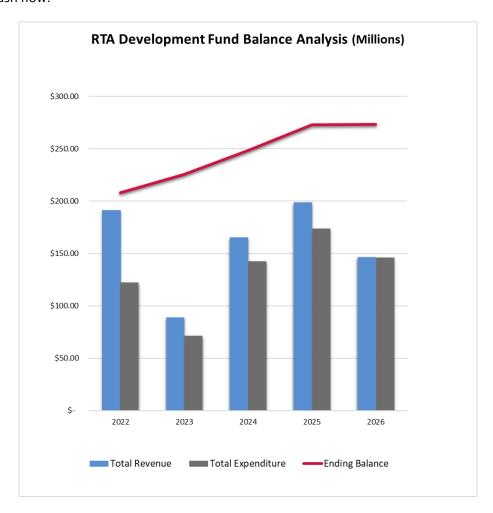


Figure 59: RTA Development Fund Analysis Trend

RTA DEVELOPMENT FUND PROJECTS

The budget total appropriation of \$142.25 million for **RTA** Fund Development projects accounts for 97.24% of the Authority's CIP budget as allocated for 2024, as seen in Figure. The inclusion of capital projects within this fund is based upon the establishment of





Figure 6o: Warrensville Substation

budget appropriation authority and includes projects that may have already received grant-funding, projects in the preliminary application stage, those included in the TIP, larger projects supported by 100% local funds, or projects without an identified funding source.

The following are highlights of some of the larger programmed RTA Development Fund Improvement Projects programmed for FY 2024. Please refer to pages at the end of this section for a complete list of projects included within the five-year RTA Development Fund CIP.

BUS GARAGES - \$3.9 MILLION

FY 2024 will see improvements to the Hayden District's 40' Lifts and Pivot Gate, Triskett's Bus Wash, Lifts at the Paratransit Facility, and replacement of the CRMF Exterior Wash.

BUS/PARATRANSIT IMPROVEMENT PROGRAMS - \$23.0 MILLION

The 2024 CIP focuses vehicle reliability improvements through a multi-year bus spare parts program, which meets objectives for bus replacements and the SOGR. The programmed capital budget includes funds to purchase 20 forty-foot CNG's and up to 20 paratransit vehicles in FY 2024.

FACILITIES IMPROVEMENTS - \$22.2 MILLON

The Facilities Improvements budget consists of appropriations of \$2.25 million for the continuation of HVAC System Improvement Pool, \$6.63 million for the continuation of the Roofing Improvement Program, and \$1.10 million for the start of the Pavement Improvement Program. Several rehabilitations of track bridge projects are budgeted totaling \$10.2 million. An additional \$1.0 million has been set aside for State of Good Repairs across the authority and \$1.0 for creation of training space at the Woodhill Garage.

EQUIPMENT & VEHICLES - \$3.5 MILLION

FY 2024 has \$3.35 million programmed for related technology improvements through the Information Technology Program (\$3 million) and IT System Upgrades (\$350,000). Transit Police will continue their Radio Replacement and body worn camera program through 2025 at a cost of \$156,620 per year.

OTHER PROJECTS - \$5.9 MILLION

This project category includes projects with varying scopes of work that do not fall into the other major categories. These projects include \$2.5 million for MetroHealth Line BRT improvements, \$2.0 million budget contingency, and \$1.4 million for planning studies.

PREVENTIVE MAINTENANCE / OPERATING BUDGET REIMBURSEMENTS - \$1.0 MILLION

This category includes the preventive maintenance reimbursements to the General Fund. It includes formula and non-formula grant funded reimbursements for various eligible activities within the General Fund with a 2024 budget appropriation of \$1.0 million. This amount has been reduced from years past due to a decreased need to supplement the operating budget. This funding can be used for capital projects across the authority.

RAIL PROJECTS - \$81.4 MILLION

In FY 2024, the Rail Projects category includes a wide diversity of capital projects and is one of the largest of the CIP. Major programmed areas within this category include \$21.5 million for track rehabilitation projects, \$11.75 million for the East 79th Street Light Rail Station, \$2.59 million for Train Control and Signal Upgrades, \$3.10 million for Electrical System Upgrades, and \$500,000 for Rail Spare Parts. \$9.90 million is programmed for Heavy Rail Vehicle Replacement, \$24.09 million is programmed for Light Rail Vehicle Replacement, and \$8.00 million for Rail Car Replacement Infrastructure Modifications.



Figure 61: Light Rail Ongoing Track Rehab

TRANSIT CENTERS / BUS LOOPS - \$1.3 MILLION

The 2024 capital budget includes \$300,000 for various grant funded passenger enhancements throughout the Authority. \$1.0 million is budgeted for repairs of the Stephanie Tubbs Jones Transit Center Canopy. Many of the enhancement funds are allocated for bus shelters, landscaping, and ADA access improvements.

TRANSIT 2025 LONG RANGE PLAN

The purpose of the Long-Range Plan of the Authority is to support its Mission and Policy goals by providing guidance for developing a balanced, multi-modal transit system that meets the mobility needs of Cuyahoga County residents and all visitors safely, efficiently, and cost-effectively.

The current Long-Range Plan, "GCRTA Strategic Plan 2020, Framework for the Future" was adopted by the Board of Trustees in 2020. The goals of the Plan are to guide GCRTA in choosing projects that are consistent with its goals resulting in increased ridership, revenues, and the State of Good Repair while being grounded in the economic and financial reality of public transportation funding in Northeast Ohio. It covers the period from 2020-2030.

The Long-Range Plan has created prioritized actions for short-, medium-, and long-term investment. The Planning and Programming Department works on an ongoing basis to advance and track the identified strategies for achieving the plan goals:

- Improve Passenger Safety & Comfort.
- Engage with emerging technology, data, and new mobility.
- Improve where and when buses travel.
- Improve how streets function.
- Address funding challenges.
- Improve how customers pay.
- Partner to support vibrant communities and access to job centers.

While the plan's strategies are implemented across multiple departments in the GCRTA organization, the Programming and Planning Department has been engaged in key initiatives to advance plan strategies rooted in capital planning and community collaboration.

The Programming and Planning Department has initiated several projects that improve passenger safety and comfort. The Community Partner Investment Program continues to provide communities with resources to improve bus stops and shelters. The program is now being coordinated with a newly branded Adopt a Shelter program. The Light Rail Station Replacement project that upgrades the stations along the Blue and Green Lines has completed design and is being prepared for construction in 2024. The OPT2 grant funded "Baby on Board" program, in partnership with the Cuyahoga Board of Health, provides free passes to women and families, and installed new shelters in targeted zip codes, to ultimately improve the wellbeing of mother and baby to reduce infant mortality.

GCRTA is engaging with emerging technology, data, and new mobility. GCRTA is building on the completion of its Climate Change Plan and Zero Emissions Transition Plan with a Fleet Electrification Study to begin in 2024. GCRTA is pursuing an electric bus pilot and has been chosen for NOACA and Ohio EPA grants for electric car charging at stations.

To improve where and when buses travel, GCRTA continues to monitor the impacts of the system redesign and consider future improvements. In 2023 GCRTA completed a new origin-destination on board survey, which will provide detailed data to inform service and identify needs.

To improve how streets function, GCRTA works closely with local municipalities to review street improvement plans, with a focus on priority corridors, and plans for infrastructure that supports Bus Rapid Transit (BRT). The award winning 25Connects Transit Oriented Development (TOD) study led to a contract for design and engineering of the MetroHealth Line BRT with work to begin in 2024. GCRTA received an FTA grant for a similar TOD study for the future Broadway BRT corridor- to be launched in 2024. GCRTA also closely engaged with the

City of Cleveland to implement elements of BRT on the E 105th/93rd priority corridor, and to support infrastructure improvements through Public Square on the Superior Avenue priority corridor.

To address funding challenges, the Programming and Planning department assists with grant writing by supplying data, maps, statistical analysis, and program descriptions for competitive grants. Grant compliance efforts in Title VI and gaining environmental clearances for projects also assists in solidifying grant funding.

Partnering to support vibrant communities and access to job centers was articulated through several projects spearheaded by Programming and Planning, The Microtransit Pilot program provides first/last mile service to connect transit riders with jobs in partnership with the City of Solon and has been expanded in 2023 to serve the Aerozone employment center. In 2024, GCRTA will be implementing an FTA Areas of Persistent Poverty grant to collaborate with partners to analyze transportation needs in underserved communities.

Collaboration with the City of Cleveland and Cuyahoga County on a TOD Planning and Zoning Analysis raised the awareness of the benefits of TOD projects in the GCRTA Service area creating new opportunities for TOD. The Contract award by NOACA for the Reimagining of Euclid is another partnering opportunity for GCRTA with the City of East Cleveland to enhance Euclid Avenue.

The "GCRTA Strategic Plan 2020, Framework for the Future" plan is now entering its mid-term objectives. Those objectives are being tracked throughout the Authority and tied to the metrics associated with TRACTION.

	GREATER CI 2024 -		ND REGIO					
	RTA [DEVELO	PMENT FL	JND - Attac	hment D)		
ANTICIPATED FUNDIN	G SOURCE							
		PROJECT						TOTALS
CATEGORY / PROJECT NAME		NUMBER	2024	2025	2026	2027	2028	2024-2028
BUS GARAGES								
BUS GARAGES								
Triskett District Bus Wash Replaceme FFY 2023 Federal Formula Grants	nt 1,700,000	P224501X0	1,700,000	0	0	0	0	1,700,000
Hayden 40' Lift Replacement FFY 2023 Federal Formula Grant	750,000	P22460X30	750,000	0	0	0	0	750,000
Hayden Pivot Gates FFY 2023 Federal Formula Grant	500,000	P22460X30	500,000	0	0	0	0	500,000
Paratransit 9 Bus Lifts FFY 2023 Federal Formula Grant FFY 2025 Federal Formula Grant FFY 2026 Federal Formula Grant	950,000 800,000 500,000	P22460X30	950,000	0	800,000	500,000	0	2,250,000
CRMF Replacement Exterior Wash FFY 2025 Federal Formula Grants	1,350,000	P224501X0	0	0 🔽	1,350,000	0	0	1,350,000
	TOTAL - BUS G	ARAGES	3,900,000	0	2,150,000	500,000	0	6,550,000

BUSI MRPOVEMENT PROGRAM 2024-2026 Bus Replacement Program 66,125,000 SFY 2024 ODOT CMAQ Grant 10,375,000 SFY 2024 ODOT UTP Award FY 2027 Federal Formula Grants 7, 333,459 FY 2024 (TBD) SPY 2025 ODOT UTP Award 87, 3670,747 90, 20,740 SFY 2025 ODOT CMAQ Grant 90,740			1 1						
2024-2026 Bus Replacement Program 66,125,000 SFY 2024 ODOT CMAQ Grant SFY 2024 ODOT CMAQ Grant SFY 2025 ODOT UP Award FFY 2023 Federal Formula Grants FY 2025 ODOT UP Award SFY 2025 ODOT UP Award SWARD Sub-Total: Bus Improvement Program Sub-Total: Bus Improvement Program Sub-Total: Bus Improvement Program Sub-Total: Bus Spare Parts Program Sub-To	BUS REPLACEMENTS								
SFY 2024 ODOT CMAQ Grant	BUS IMPROVEMENT PROGRAM								
SFY 2025 CODT CMAG Grant	2024-2026 Bus Replacement Program	66,125,000							
FFY 2025 FIGN	SFY 2024 ODOT CMAQ Grant	10,375,000	P11390X30	22,000,000	0	0	0	0	22,000,000
FFY 2025 (DDOT CMAO Grant	SFY 2024 ODOT UTP Award								
FY 2025 GDOT CMAQ Grant 10,375,000 SFY 2025 GDOT CMAQ Grant 7,985,000 FY 2025 GDOT UP Award 7,895,000 FY 2025 GDOT UP Award 7,985,000 FY 2025 GDOT UP Award 7,895,000 FY 2025 GDOT UP Award 7,985,000 FY 2025 GDOT CMAQ Grant 12,200,000 SFY 2026 GDOT CMAQ Grant 7,985,000 FY 2026 GDOT CMAQ Grant 7,985,000 FY 2025 GDOT CMAQ Grant 7,985,000 FY 2027 GDOT CMAQ Grant 7,985,000 FY 2028 GD	FFY 2023 Federal Formula Grants	7,933,459							
SFY 2026 ODOT UTP Award 7,985,000 FY 2026 ODOT CMAQ Grant 12,200,000 SFY 2027 (TBD) O	FY 2024 (TBD)								
FFY 2024 Federal Formula Grants FY 2025 (TBD)	SFY 2025 ODOT CMAQ Grant	10,375,000							
FY 2025 (TBD)	SFY 2025 ODOT UTP Award	3,670,747		0 🔽	22,030,747	0	0	0	22,030,747
SFY 2026 ODOT CMAQ Grant	FFY 2024 Federal Formula Grants	7,985,000							
SFY 2026 ODOT UTP Award 3,670,747 6,223,750	FY 2025 (TBD)	· · · ·							
FFY 2026 Federal Formula Grants									
FY 2026 (TBD) 2027-2029 Bus Replacement Program 66,125,000 SFY 2027 ODOT CMAQ Grant 12,200,000 SFY 2027 ODOT UTP Award 3,870,747 FFY 2026 Federal Formula Grants F 6,287,500 FY 2027 (TBD) 12,200,000 TBD - SFY 2028 ODOT CMAQ Grant SFY 2028 ODOT UTP Award 3,870,747 FFY 2028 Federal Formula Grants FY 2028 ODOT UTP Award 3,670,747 FFY 2028 Federal Formula Grants FY 2028 ODOT UTP Award 5,3670,747 FFY 2028 Federal Formula Grants FY 2028 Federal Formula Grants FY 2028 NOACA S310 FY 2028 N				0	0	22,094,497	0	0	22,094,497
SFY 2027 ODOT CMAQ Grant	FFY 2025 Federal Formula Grants	6,223,750							
SFY 2027 ODOT CMAQ Grant	FY 2026 (TBD)	C							
SFY 2027 (DDD UTP Award 3,670,747 0 0 0 0 0 22,158,247 0 22,158,247 0 22,158,247 0 22,158,247 0 22,158,247 0 22,158,247 0 22,158,247 0 22,158,247 0 22,158,247 0 22,158,247 0 22,11,997 0 22,211,997 0 22,111,997 0 22	2027-2029 Bus Replacement Program	66,125,000							
FFY 2026 Federal Formula Grants FY 2027 (TBD) TBD - SFY 2028 ODOT CMAQ Grant SFY 2028 ODOT UTP Award 3,670,747 FFY 2028 Federal Formula Grants FY 2028 (TBD) Sub-Total: Bus Improvement Program Paratransit Buses-NOACA 5310 FY 2024 NOACA 5310 FY 2028 NOACA 5310 FY 2028 NOACA 5310 FY 2027 NOACA 5310 FY 2028 NOACA 5310 FY 2028 NOACA 5310 FY 2028 NOACA 5310 FY 2028 NOACA 5310 FY 2027 NOACA 5310 FY 2028 NOACA 5310 FY 2028 NOACA 5310 FY 2028 NOACA 5310 FY 2028 NOACA 5310 FY 2027 NOACA 5310 FY 2028 NOACA 5310 FY 2027 NOACA 5310 FY 2027 NOACA 5310 FY 2028 NOACA 5310 FY 2027 NOACA 5310 FY 2028 NOACA 5310 FY 2028 NOACA 5310 FY 2027 NOACA 5310 FY 2027 NOACA 5310 FY 2027 NOACA 5310 FY 2028 NOACA 5310 FY 2027 NOACA 5310 FY 2027 NOACA 5310 FY 2028 NOACA 5310 FY 2027 NOACA 5310									
TBD - SFY 2028 ODOT CMAQ Grant 12,200,000 SFY 2028 ODOT UTP Award 3,670,747 O O O O O 22,211,997 22,211,997 FFY 2028 GREDI OT UTP Award 3,670,747 O O O O O O O O O				0	0	0	22,158,247	0	22,158,247
TBD - SFY 2028 ODOT CMAQ Grant 12,200,000 SFY 2028 ODOT UTP Award 3,670,747 O	FFY 2026 Federal Formula Grants	6,287,500							
System S	FY 2027 (TBD)	O							
FFY 2028 Federal Formula Grants							_		
FY 2028 (TBD) Sub-Total: Bus Improvement Program 22,000,000 22,030,747 22,094,497 22,158,247 22,211,997 110,495,488 PARATRANSIT REPLACEMENT PROGRAM Paratransit Buses-NOACA 5310 FY 2024 NOACA 5310 FY 2024 NOACA 5310 FY 2025 NOACA 5310 FY 2026 NOACA 5310 FY 2027 NOACA 5310 FY 2028 PARTS PROGRAM BRT Capital Spare Parts Program FFY 2028 Federal Formula Grant FFY 2028 Federal Formula Grant FFY 2026 Federal Formula Grant FFY 2027 Federal Formula Grant FFY 2026 Federal Formula Grant FFY 2026 Federal Formula Grant FFY 2027 Federal Formula Grant FFY 2026 Federal Formula Grant FFY 2027 Federal Formula Grant FFY 2				0	0	0	0 "	22,211,997	22,211,997
Paratransit Buses-NOACA 5310		0,341,250							
Paratransit Buses-NOACA 5310		Sub-Total: Bus Improve	ment Program	22.000.000	22.030.747	22.094.497	22.158.247	22.211.997	110.495.488
FY 2024 NOACA 5310				,,	,,		,,	,,	,,
FY 2024 NOACA 5310	Paratransit Buses-NOACA 5310		P12390170	800.000	800.000	800.000	800.000	800.000	4.000.000
FY 2025 NOACA 5310		800,000		,	,	,	,	,	,,,,,,,,,,
FY 2026 NOACA 5310									
FY 2027 NOACA 5310	FY 2026 NOACA 5310								
Sub-Total: Paratransit Improvement Program 800,000 800,000 800,000 800,000 800,000 4,000,000									
BRT Capital Spare Parts Program BRT Capital Spare Parts Program FFY 2023 Federal Formula Grant FFY 2024 Federal Formula Grant FFY 2025 Federal Formula Grant FFY 2025 Federal Formula Grant FFY 2025 Federal Formula Grant FFY 2026 Federal Formula Grant FFY 2027 Federal Formula Grant FFY 2027 Federal Formula Grant Sub-Total: Bus Spare Parts Program 266,750 226,750	FY 2028 NOACA 5310	800,000							
BRT Capital Spare Parts Program FPY 2023 Federal Formula Grant FPY 2024 Federal Formula Grant FPY 2025 Federal Formula Grant FPY 2025 Federal Formula Grant FPY 2025 Federal Formula Grant FPY 2026 Federal Formula Grant FPY 2027 Federal Formula Grant 226,750 FPY 2027 Federal Formula Grant 226,750 FPY 2027 Federal Formula Grant 226,750 Sub-Total: Bus Spare Parts Program 266,750 226,750	Sub-Tota	al: Paratransit Improve	ment Program	800,000	800,000	800,000	800,000	800,000	4,000,000
FFY 2023 Federal Formula Grant 266,750 FFY 2024 Federal Formula Grant 226,750 FFY 2025 Federal Formula Grant 226,750 FFY 2026 Federal Formula Grant 226,750 FFY 2027 Federal Formula Grant 226,750 FFY 2027 Federal Formula Grant 226,750 Sub-Total: Bus Spare Parts Program 266,750 226,750 226,750 226,750 226,750 1,173,750	BUS SPARE PARTS PROGRAM								
FFY 2023 Federal Formula Grant 266,750 FFY 2024 Federal Formula Grant 226,750 FFY 2025 Federal Formula Grant 226,750 FFY 2026 Federal Formula Grant 226,750 FFY 2027 Federal Formula Grant 226,750 FFY 2027 Federal Formula Grant 226,750 Sub-Total: Bus Spare Parts Program 266,750 226,750 226,750 226,750 226,750 1,173,750	BRT Capital Spare Parts Program		P16390150	266,750	226,750	226,750	226,750	226,750	1,173,750
FFY 2025 Federal Formula Grant 226,750 FFY 2026 Federal Formula Grant 226,750 FFY 2027 Federal Formula Grant 226,750 Sub-Total: Bus Spare Parts Program 266,750 226,750 226,750 226,750 226,750 1,173,750		266,750	1	•	•	•	•		
FFY 2026 Federal Formula Grant 226,750 FFY 2027 Federal Formula Grant 226,750 Sub-Total: Bus Spare Parts Program 266,750 226,750 226,750 226,750 226,750 1,173,750	FFY 2024 Federal Formula Grant	226,750	1						
FFY 2027 Federal Formula Grant 226,750 Sub-Total: Bus Spare Parts Program 266,750 226,750 226,750 226,750 226,750 1,173,750	FFY 2025 Federal Formula Grant	226,750	1						
Sub-Total: Bus Spare Parts Program 266,750 226,750 226,750 226,750 226,750 1,173,750									
	FFY 2027 Federal Formula Grant	226,750							
TOTAL - BUSES 23,066,750 23,057,497 23,121,247 23,184,997 23,238,747 115,669,238		Sub-Total: Bus Spare	Parts Program	266,750	226,750	226,750	226,750	226,750	1,173,750
		TOTAL	- BUSES	23,066,750	23,057,497	23,121,247	23,184,997	23,238,747	115,669,238

EAGU ITIES MADDOVEMENTS							
FACILITIES IMPROVEMENTS							
BRIDGE REHABILITATION							
Track Bridge Rehab Viaduct Bridge Rehab: Phase 2 & 3	P20800460	0	3,750,000	6,900,000	0	0	10,650,000
FFY 2024 Federal Formula Grant 3,750,000							
FFY 2025 Federal Formula Grant 6,900,000							
Track Bridge Inspection Program	P20800270	475,000	0	475,000	0	475,000	1,425,000
FY 2024 Local Funds 475,000							
FY 2026 Local Funds 475,000							
FY 2028 Local Funds 475,000							
Rehab of Track Bridge Ambler Strike Protection	P20800X30	770,000	0	0	0	0	770,000
FFY 2023 Federal Formula Grant 770,000	F20000X30	770,000	U	U	0	· ·	770,000
11 1 2020 1 odolai 1 olillala Olaik 770,000							
Rehab of Track Bridge Canal Road	P20800X60	0	0	850,000	7,150,000	0	8,000,000
FFY 2025 Federal Formula Grant 850,000							
FFY 2026 Federal Formula Grant 7,150,000							
Dahah of Totals Bridge come Connell	Daggagyca	F 400 000	0	0	0	0	F 400 000
Rehab of Track Bridge over Conrail FFY 2023 Federal Formula Grant 5,100,000	P20800X60	5,100,000	0	0	0	0	5,100,000
11 1 2020 I ederal i officia Grafit 5,100,000							
Tower City East Portal	P20800X60	2,850,000	0	0	0	0	2,850,000
FFY 2023 Federal Formula Grant 2,850,000		•					
Rehab of Track Bridge Access Rd over NS at CRMF	P20800X60	1,000,000	925,000	11,075,000	0	0	13,000,000
FFY 2023 Federal Formula Grant \$ 1,000,000.00							
FFY 2024 Federal Formula Grant \$ 925,000.00 FFY 2025 Federal Formula Grant \$ 3,075,000.00							
FY 2024 USDOT Bridge Improvement Pro \$ 8,000,000.00							
-							
Sub-Total: Bridge F	Rehabilitation	10,195,000	4,675,000	19,300,000	7,150,000	475,000	41,795,000
FACILITIES IMPROVEMENTS							
HVAC System Improvement Program	P32800X10	2,250,000	2,250,000	1,250,000	1.175.000	1.175.000	8,100,000
FFY 2023 Federal Formula Grant 2,250,000		_,,	_,,	-,,	.,,	1,112,222	2, .22,222
FFY 2024 Federal Formula Grant 2,250,000							
FFY 2025 Federal Formula Grant 1,250,000							
FFY 2026 Federal Formula Grant 1,175,000							
FFY 2027 Federal Formula Grant 1,175,000							
B	D000000000	4 400 000	4 400 000	4 400 000	4 050 000	4 050 000	F 400 000
Pavement Improvement Program FFY 2023 Federal Formula Grant 1,100,000	P32800X20	1,100,000	1,100,000	1,100,000	1,050,000	1,050,000	5,400,000
FFY 2024 Federal Formula Grant 1,100,000							
FFY 2025 Federal Formula Grant 1,100,000							
FFY 2026 Federal Formula Grant 1,050,000							
FFY 2027 Federal Formula Grant 1,050,000							
Darfine Income at December	Daggooyaa	C COE 000	4 005 000	4 005 000	4 075 000	4.075.000	40.005.000
Roofing Improvement Program FFY 2023 Federal Formula Grant 1,625,000	P32800X20	6,625,000	1,625,000	1,625,000	1,075,000	1,075,000	12,025,000
Bus & Bus Facility 5,000,000							
FFY 2024 Federal Formula Grant 1,625,000							
FFY 2025 Federal Formula Grant 1,625,000							
FFY 2026 Federal Formula Grant 1,075,000							
FFY 2027 Federal Formula Grant 1,075,000							
Elevator Replacements - MOB	New	0	750,000	0	0	0	750,000
FFY 2024 Federal Formula Grant 750,000			700,000	O O	o o		700,000
Workforce Development Training Space - Woodhill	New	1,000,000	0	0	0	0	1,000,000
FY 2024 TBD 1,000,000							
SYSTEM-WIDE FACILITIES							
STOTEM-WIDE PAGILITIES							
State of Good Repair Projects	P32800290	1,000,000	1,000,000	1,000,000	1,000,000	1,000,000	5,000,000
FFY 2023 Federal Formula Grant 1,000,000							
FFY 2024 Federal Formula Grant 1,000,000							
FFY 2025 Federal Formula Grant 1,000,000 FFY 2026 Federal Formula Grant 1,000,000							
FFY 2027 Federal Formula Grant 1,000,000							
	Gda Farmer	44.077.000	0 707 000	4 077 000	4 000 000	4 000 000	20.075.00
Sub-Total: System-W		11,975,000	6,725,000	4,975,000	4,300,000	4,300,000	32,275,000
TOTAL - FACILITIES IMPROV	EMENTS	22,170,000	11,400,000	24,275,000	11,450,000	4,775,000	74,070,000

EQUIPMENT & VEHICLES							ſ	
INFORMATION TECHNOLOGY		P42610X20	3 000 000	3 000 000	3 000 000	3 000 000	3 000 000	1E 000 000
Information Technology Program FFY 2023 Federal Formula	3,000,000	P42610X20	3,000,000	3,000,000	3,000,000	3,000,000	3,000,000	15,000,000
SFY 2024 OTP2	0,000,000							
FFY 2024 Federal Formula	2,000,000							
SFY 2025 OTP2	1,000,000							
FFY 2025 Federal Formula	2,000,000							
SFY 2026 OTP2	1,000,000							
FFY 2026 Federal Formula SFY 2027 OTP2	2,000,000							
FFY 2027 Federal Formula Grant	1,000,000 2,000,000							
SFY 2028 OTP2	1,000,000							
				_	_	_		
IT System Upgrages			350,000	350,000	350,000	350,000	350,000	1,750,00
FFY 2023 Federal Formula Grant FFY 2024 Federal Formula Grant	350,000							
FFY 2024 Federal Formula Grant FFY 2025 Federal Formula Grant	350,000 350,000							
FFY 2026 Federal Formula Grant	350,000							
FFY 2027 Federal Formula Grant	350,000							
MIS-ERP		P44340010	0	15,000,000	15,000,000	5,000,000	5,000,000	40,000,00
FFY 2024 Federal Formula Grant	5,000,000							
FY 2025 TBD FFY 2025 Federal Formula Grant	10,000,000							
FFY 2025 Federal Formula Grant FY 2026 TBD	5,000,000 10,000,000							
FFY 2026 Federal Formula Grant	5,000,000							
FFY 2027 Federal Formula Grant	5,000,000							
	.,,							
MIS-Revenue Fare Collection-TVM		P44340X10	0	1,500,000	6,000,000	6,000,000	6,000,000	19,500,00
FFY 2024 Federal Formula Grant	1,500,000							
FFY 2025 Federal Formula Grant	6,000,000							
FFY 2026 Federal Formula Grant FFY 2027 Federal Formula Grant	6,000,000 6,000,000							
Joz. i Sasiai i Silinda Oldin	5,550,000							
Transit Police Radio / Body Camera Replacement		P44340010	156,620	156,620	0	0	0	313,24
FY 2024 Local Funds	156,620							
FY 2025 Local Funds	156,620							
								,
TOTAL - EQUIPN	IENT & V	EHICLES	3,506,620	20,006,620	24,350,000	14,350,000	14,350,000	76,563,240
OTHER PROJECTS								
OTHER								
OTHER Planning Studies (Transportation for Livable Co	ommunities)	P49570360	100 000 🔻	100 000 🔽	100 000 🔽	100 000 💆	100 000	500.00
OTHER Planning Studies (Transportation for Livable Co FY 2024 Local Funds	ommunities) 100,000	P49570360	100,000	100,000	100,000	100,000	100,000	500,00
Planning Studies (Transportation for Livable Co		P49570360	100,000	100,000	100,000	100,000	100,000	500,00
Planning Studies (Transportation for Livable Co FY 2024 Local Funds	100,000 100,000 100,000	P49570360	100,000 💆	100,000	100,000	100,000	100,000	500,00
Planning Studies (Transportation for Livable Co FY 2024 Local Funds FY 2025 Local Funds FY 2026 Local Funds FY 2027 Local Funds	100,000 100,000 100,000 100,000	P49570360	100,000 💆	100,000	100,000	100,000	100,000	500,00
Planning Studies (Transportation for Livable Co FY 2024 Local Funds FY 2025 Local Funds FY 2026 Local Funds	100,000 100,000 100,000	P49570360	100,000	100,000 💆	100,000	100,000	100,000	500,00
Planning Studies (Transportation for Livable Co FY 2024 Local Funds FY 2025 Local Funds FY 2026 Local Funds FY 2027 Local Funds FY 2028 Local Funds	100,000 100,000 100,000 100,000 100,000			·		·	·	·
Planning Studies (Transportation for Livable Co FY 2024 Local Funds FY 2025 Local Funds FY 2026 Local Funds FY 2027 Local Funds	100,000 100,000 100,000 100,000	P49570360 P49990XX0	100,000 7	2,000,000	100,000 F	100,000	2,000,000	·
Planning Studies (Transportation for Livable Co FY 2024 Local Funds FY 2025 Local Funds FY 2026 Local Funds FY 2027 Local Funds FY 2028 Local Funds RTA Development Fund Contingency	100,000 100,000 100,000 100,000 100,000			·		·	·	·
Planning Studies (Transportation for Livable Co FY 2024 Local Funds FY 2025 Local Funds FY 2026 Local Funds FY 2027 Local Funds FY 2028 Local Funds RTA Development Fund Contingency 2024 - 28 (TBD)	100,000 100,000 100,000 100,000 100,000			·		·	·	10,000,00
Planning Studies (Transportation for Livable Co FY 2024 Local Funds FY 2025 Local Funds FY 2026 Local Funds FY 2027 Local Funds FY 2028 Local Funds RTA Development Fund Contingency 2024 - 28 (TBD)	100,000 100,000 100,000 100,000 100,000	P49990XX0	2,000,000	·		·	·	10,000,00
Planning Studies (Transportation for Livable Co FY 2024 Local Funds FY 2025 Local Funds FY 2026 Local Funds FY 2027 Local Funds FY 2028 Local Funds RTA Development Fund Contingency 2024 - 28 (TBD) Planning Studies - TOD Broadway SFY 2023 - TOD Comp Grant	100,000 100,000 100,000 100,000 100,000 TBD	P49990XX0 New	2,000,000	·		·	·	10,000,00
Planning Studies (Transportation for Livable Co FY 2024 Local Funds FY 2025 Local Funds FY 2026 Local Funds FY 2027 Local Funds FY 2028 Local Funds RTA Development Fund Contingency 2024 - 28 (TBD) Planning Studies - TOD Broadway SFY 2023 - TOD Comp Grant Planning Studies - Barriers to Transit Access Study	100,000 100,000 100,000 100,000 100,000 TBD	P49990XX0	2,000,000	·		·	·	10,000,00 540,00
Planning Studies (Transportation for Livable Co FY 2024 Local Funds FY 2025 Local Funds FY 2026 Local Funds FY 2027 Local Funds FY 2028 Local Funds RTA Development Fund Contingency 2024 - 28 (TBD) Planning Studies - TOD Broadway SFY 2023 - TOD Comp Grant	100,000 100,000 100,000 100,000 100,000 TBD	P49990XX0 New	2,000,000	·		·	·	10,000,00 540,00
Planning Studies (Transportation for Livable Co FY 2024 Local Funds FY 2025 Local Funds FY 2026 Local Funds FY 2027 Local Funds FY 2028 Local Funds RTA Development Fund Contingency 2024 - 28 (TBD) Planning Studies - TOD Broadway SFY 2023 - TOD Comp Grant Planning Studies - Barriers to Transit Access Study SFY 2023 - Comp Grant	100,000 100,000 100,000 100,000 100,000 TBD	P49990XX0 New	2,000,000 540,000 731,250	2,000,000	2,000,000	2,000,000	2,000,000	10,000,00 540,00 731,25
Planning Studies (Transportation for Livable Co FY 2024 Local Funds FY 2025 Local Funds FY 2026 Local Funds FY 2027 Local Funds FY 2028 Local Funds RTA Development Fund Contingency 2024 - 28 (TBD) Planning Studies - TOD Broadway SFY 2023 - TOD Comp Grant Planning Studies - Barriers to Transit Access Study SFY 2023 - Comp Grant Metrohealth Line BRT	100,000 100,000 100,000 100,000 100,000 TBD 540,000	P49990XX0 New	2,000,000	·		·	·	10,000,00 540,00 731,25
Planning Studies (Transportation for Livable Co FY 2024 Local Funds FY 2025 Local Funds FY 2026 Local Funds FY 2027 Local Funds FY 2028 Local Funds RTA Development Fund Contingency 2024 - 28 (TBD) Planning Studies - TOD Broadway SFY 2023 - TOD Comp Grant Planning Studies - Barriers to Transit Access Study SFY 2023 - Comp Grant	100,000 100,000 100,000 100,000 100,000 TBD	P49990XX0 New	2,000,000 540,000 731,250	2,000,000	2,000,000	2,000,000	2,000,000	10,000,00 540,00 731,25
Planning Studies (Transportation for Livable Cor FY 2024 Local Funds FY 2025 Local Funds FY 2026 Local Funds FY 2027 Local Funds FY 2028 Local Funds RTA Development Fund Contingency 2024 - 28 (TBD) Planning Studies - TOD Broadway SFY 2023 - TOD Comp Grant Planning Studies - Barriers to Transit Access Study SFY 2023 - Comp Grant Metrohealth Line BRT FFY 2023 Federal Formula Grant	100,000 100,000 100,000 100,000 100,000 TBD 540,000 731,250	P49990XX0 New	2,000,000 540,000 731,250	2,000,000	2,000,000	2,000,000	2,000,000	10,000,00 540,00 731,25
Planning Studies (Transportation for Livable Cor FY 2024 Local Funds FY 2025 Local Funds FY 2026 Local Funds FY 2027 Local Funds FY 2027 Local Funds FY 2028 Local Funds RTA Development Fund Contingency 2024 - 28 (TBD) Planning Studies - TOD Broadway SFY 2023 - TOD Comp Grant Planning Studies - Barriers to Transit Access Study SFY 2023 - Comp Grant Metrohealth Line BRT FFY 2023 Federal Formula Grant FFY 2024 Federal Formula Grant	100,000 100,000 100,000 100,000 100,000 TBD 540,000 731,250	P49990XX0 New	2,000,000 540,000 731,250	2,000,000	2,000,000	2,000,000	2,000,000	10,000,00 540,00 731,25
Planning Studies (Transportation for Livable Cor FY 2024 Local Funds FY 2025 Local Funds FY 2026 Local Funds FY 2027 Local Funds FY 2028 Local Funds RTA Development Fund Contingency 2024 - 28 (TBD) Planning Studies - TOD Broadway SFY 2023 - TOD Comp Grant Planning Studies - Barriers to Transit Access Study SFY 2023 - Comp Grant Metrohealth Line BRT FFY 2023 Federal Formula Grant FFY 2024 Federal Formula Grant SFY 2024 TRAC	100,000 100,000 100,000 100,000 100,000 TBD 540,000 731,250 2,500,000 3,000,000 15,000,000	P49990XX0 New	2,000,000 540,000 731,250	2,000,000	2,000,000	2,000,000	2,000,000	10,000,00 540,00 731,25
Planning Studies (Transportation for Livable Cor FY 2024 Local Funds FY 2025 Local Funds FY 2026 Local Funds FY 2027 Local Funds FY 2027 Local Funds RTA Development Fund Contingency 2024 - 28 (TBD) Planning Studies - TOD Broadway SFY 2023 - TOD Comp Grant Planning Studies - Barriers to Transit Access Study SFY 2023 - Comp Grant Metrohealth Line BRT FFY 2023 Federal Formula Grant FFY 2024 TRAC FY 2024 TRAC FY 2025 (TBD)	100,000 100,000 100,000 100,000 100,000 TBD 540,000 731,250 2,500,000 3,000,000 15,000,000 12,500,000	P49990XX0 New	2,000,000 540,000 731,250	2,000,000	2,000,000	2,000,000	2,000,000	10,000,00 540,00 731,25
Planning Studies (Transportation for Livable Cor FY 2024 Local Funds FY 2025 Local Funds FY 2026 Local Funds FY 2027 Local Funds FY 2027 Local Funds RTA Development Fund Contingency 2024 - 28 (TBD) Planning Studies - TOD Broadway SFY 2023 - TOD Comp Grant Planning Studies - Barriers to Transit Access Study SFY 2023 - Comp Grant Metrohealth Line BRT FFY 2023 Federal Formula Grant FFY 2024 Federal Formula Grant SFY 2024 TRAC FY 2025 (TBD) FFY 2025 Federal Formula Grant FY 2026 (TBD)	100,000 100,000 100,000 100,000 100,000 TBD 540,000 731,250 2,500,000 3,000,000 15,000,000 12,500,000 3,000,000	P49990XX0 New New P49570.XXX	2,000,000 540,000 731,250 2,500,000	2,000,000	2,000,000 15,500,000	2,000,000	2,000,000	10,000,00 540,00 731,25 48,500,00
Planning Studies (Transportation for Livable Cor FY 2024 Local Funds FY 2025 Local Funds FY 2026 Local Funds FY 2027 Local Funds FY 2027 Local Funds RTA Development Fund Contingency 2024 - 28 (TBD) Planning Studies - TOD Broadway SFY 2023 - TOD Comp Grant Planning Studies - Barriers to Transit Access Study SFY 2023 - Comp Grant Metrohealth Line BRT FFY 2023 Federal Formula Grant FFY 2024 TRAC FY 2024 TRAC FY 2025 (TBD) FFY 2025 (TBD) FFY 2026 (TBD) NOACA Unserve Areas - 5307 CUA	100,000 100,000 100,000 100,000 100,000 TBD 540,000 731,250 2,500,000 3,000,000 15,000,000 12,500,000 12,500,000	P49990XX0 New	2,000,000 540,000 731,250	2,000,000	2,000,000	2,000,000	2,000,000	10,000,00 540,00 731,25 48,500,00
Planning Studies (Transportation for Livable Cor FY 2024 Local Funds FY 2025 Local Funds FY 2026 Local Funds FY 2027 Local Funds FY 2028 Local Funds RTA Development Fund Contingency 2024 - 28 (TBD) Planning Studies - TOD Broadway SFY 2023 - TOD Comp Grant Planning Studies - Barriers to Transit Access Study SFY 2023 - Comp Grant Metrohealth Line BRT FFY 2023 Federal Formula Grant FFY 2024 TRAC FY 2025 (TBD) NOACA Unserve Areas - 5307 CUA FFY 2023 Federal Formula Grant	100,000 100,000 100,000 100,000 100,000 TBD 540,000 731,250 2,500,000 3,000,000 15,000,000 12,500,000 12,500,000	P49990XX0 New New P49570.XXX	2,000,000 540,000 731,250 2,500,000	2,000,000	2,000,000 15,500,000	2,000,000	2,000,000	10,000,00 540,00 731,25 48,500,00
Planning Studies (Transportation for Livable Cor FY 2024 Local Funds FY 2025 Local Funds FY 2026 Local Funds FY 2027 Local Funds FY 2027 Local Funds FY 2028 Local Funds RTA Development Fund Contingency 2024 - 28 (TBD) Planning Studies - TOD Broadway SFY 2023 - TOD Comp Grant Planning Studies - Barriers to Transit Access Study SFY 2023 - Comp Grant Metrohealth Line BRT FFY 2023 Federal Formula Grant FFY 2024 TRAC FY 2025 (TBD) FY 2025 Federal Formula Grant FY 2026 (TBD) NOACA Unserve Areas - 5307 CUA FFY 2023 Federal Formula Grant FFY 2023 Federal Formula Grant FFY 2023 Federal Formula Grant	100,000 100,000 100,000 100,000 100,000 TBD 540,000 731,250 2,500,000 3,000,000 15,000,000 12,500,000 12,500,000 12,500,000	P49990XX0 New New P49570.XXX	2,000,000 540,000 731,250 2,500,000	2,000,000	2,000,000 15,500,000	2,000,000	2,000,000	10,000,00 540,00 731,25 48,500,00
Planning Studies (Transportation for Livable Cor FY 2024 Local Funds FY 2025 Local Funds FY 2026 Local Funds FY 2027 Local Funds FY 2027 Local Funds FY 2028 Local Funds RTA Development Fund Contingency 2024 - 28 (TBD) Planning Studies - TOD Broadway SFY 2023 - TOD Comp Grant Planning Studies - Barriers to Transit Access Study SFY 2023 - Comp Grant Metrohealth Line BRT FFY 2023 Federal Formula Grant FFY 2024 TRAC FY 2025 (TBD) FFY 2025 Federal Formula Grant FY 2023 Federal Formula Grant FY 2023 Federal Formula Grant FY 2023 Federal Formula Grant FY 2023 Federal Formula Grant FFY 2023 Federal Formula Grant FFY 2024 Federal Formula Grant FFY 2025 Federal Formula Grant FFY 2025 Federal Formula Grant FFY 2025 Federal Formula Grant	100,000 100,000 100,000 100,000 100,000 TBD 540,000 731,250 2,500,000 3,000,000 12,500,000 12,500,000 12,500,000 12,500,000	P49990XX0 New New P49570.XXX	2,000,000 540,000 731,250 2,500,000	2,000,000	2,000,000 15,500,000	2,000,000	2,000,000	10,000,00 540,00 731,25 48,500,00
Planning Studies (Transportation for Livable Cor FY 2024 Local Funds FY 2025 Local Funds FY 2026 Local Funds FY 2027 Local Funds FY 2027 Local Funds FY 2028 Local Funds RTA Development Fund Contingency 2024 - 28 (TBD) Planning Studies - TOD Broadway SFY 2023 - TOD Comp Grant Planning Studies - Barriers to Transit Access Study SFY 2023 - Comp Grant Metrohealth Line BRT FFY 2023 Federal Formula Grant FFY 2024 TRAC FY 2025 (TBD) FY 2025 Federal Formula Grant FY 2026 (TBD) NOACA Unserve Areas - 5307 CUA FFY 2023 Federal Formula Grant FFY 2023 Federal Formula Grant FFY 2023 Federal Formula Grant	100,000 100,000 100,000 100,000 100,000 TBD 540,000 731,250 2,500,000 3,000,000 15,000,000 12,500,000 12,500,000 12,500,000	P49990XX0 New New P49570.XXX	2,000,000 540,000 731,250 2,500,000	2,000,000	2,000,000 15,500,000	2,000,000	2,000,000	10,000,00 540,00 731,25 48,500,00
Planning Studies (Transportation for Livable Cor FY 2024 Local Funds FY 2025 Local Funds FY 2026 Local Funds FY 2027 Local Funds FY 2027 Local Funds FY 2028 Local Funds RTA Development Fund Contingency 2024 - 28 (TBD) Planning Studies - TOD Broadway SFY 2023 - TOD Comp Grant Planning Studies - Barriers to Transit Access Study SFY 2023 - Comp Grant Metrohealth Line BRT FFY 2023 Federal Formula Grant FFY 2024 TRAC FY 2025 (TBD) FFY 2025 Federal Formula Grant FY 2026 (TBD) NOACA Unserve Areas - 5307 CUA FFY 2023 Federal Formula Grant FFY 2025 Federal Formula Grant FFY 2025 Federal Formula Grant FFY 2025 Federal Formula Grant FFY 2025 Federal Formula Grant FFY 2026 Federal Formula Grant FFY 2025 Federal Formula Grant FFY 2026 Federal Formula Grant FFY 2026 Federal Formula Grant FFY 2027 Federal Formula Grant FFY 2027 Federal Formula Grant	100,000 100,000 100,000 100,000 100,000 TBD 540,000 731,250 2,500,000 3,000,000 12,500,000 12,500,000 12,500,000 0 741,575 741,576 741,576	P49990XX0 New New P49570.XXX	2,000,000 540,000 731,250 2,500,000 0	2,000,000 30,500,000 741,575	2,000,000 15,500,000 741,576	2,000,000	2,000,000 0 741,576	10,000,00 540,00 731,25 48,500,00 2,966,30
Planning Studies (Transportation for Livable Cor FY 2024 Local Funds FY 2025 Local Funds FY 2026 Local Funds FY 2027 Local Funds FY 2027 Local Funds FY 2028 Local Funds RTA Development Fund Contingency 2024 - 28 (TBD) Planning Studies - TOD Broadway SFY 2023 - TOD Comp Grant Planning Studies - Barriers to Transit Access Study SFY 2023 - Comp Grant Metrohealth Line BRT FFY 2023 Federal Formula Grant FFY 2024 TRAC FY 2025 (TBD) FFY 2025 Federal Formula Grant FY 2026 (TBD) NOACA Unsene Areas - 5307 CUA FFY 2023 Federal Formula Grant FFY 2024 Federal Formula Grant FFY 2025 Federal Formula Grant FFY 2025 Federal Formula Grant FFY 2025 Federal Formula Grant FFY 2026 Federal Formula Grant FFY 2027 Federal Formula Grant FFY 2027 Federal Formula Grant	100,000 100,000 100,000 100,000 100,000 TBD 540,000 731,250 2,500,000 3,000,000 12,500,000 12,500,000 12,500,000 12,500,000 12,500,000 12,500,000	P49990XX0 New New P49570.XXX	2,000,000 540,000 731,250 2,500,000 0 5,871,250	2,000,000	2,000,000 15,500,000	2,000,000	2,000,000	10,000,00 540,00 731,25 48,500,00 2,966,30
Planning Studies (Transportation for Livable Cor FY 2024 Local Funds FY 2025 Local Funds FY 2026 Local Funds FY 2027 Local Funds FY 2027 Local Funds FY 2028 Local Funds RTA Development Fund Contingency 2024 - 28 (TBD) Planning Studies - TOD Broadway SFY 2023 - TOD Comp Grant Planning Studies - Barriers to Transit Access Study SFY 2023 - Comp Grant Metrohealth Line BRT FFY 2023 Federal Formula Grant FFY 2024 Federal Formula Grant SFY 2024 TRAC FY 2025 (TBD) FFY 2025 Federal Formula Grant FY 2023 Federal Formula Grant FY 2023 Federal Formula Grant FFY 2024 Federal Formula Grant FFY 2025 Federal Formula Grant FFY 2025 Federal Formula Grant FFY 2026 Federal Formula Grant FFY 2027 Federal Formula Grant FFY 2027 Federal Formula Grant	100,000 100,000 100,000 100,000 100,000 TBD 540,000 731,250 2,500,000 3,000,000 12,500,000 12,500,000 12,500,000 12,500,000 12,500,000 12,500,000	P49990XX0 New New P49570.XXX	2,000,000 540,000 731,250 2,500,000 0 5,871,250	2,000,000 30,500,000 741,575	2,000,000 15,500,000 741,576	2,000,000	2,000,000 0 741,576	10,000,00 540,00 731,25 48,500,00 2,966,30
Planning Studies (Transportation for Livable Cor FY 2024 Local Funds FY 2025 Local Funds FY 2026 Local Funds FY 2027 Local Funds FY 2027 Local Funds FY 2028 Local Funds RTA Development Fund Contingency 2024 - 28 (TBD) Planning Studies - TOD Broadway SFY 2023 - TOD Comp Grant Planning Studies - Barriers to Transit Access Study SFY 2023 - Comp Grant Metrohealth Line BRT FFY 2023 Federal Formula Grant FFY 2024 Federal Formula Grant SFY 2025 (TBD) FFY 2025 (TBD) FFY 2025 Federal Formula Grant FFY 2023 Federal Formula Grant FFY 2025 Federal Formula Grant FFY 2026 Federal Formula Grant FFY 2026 Federal Formula Grant FFY 2027 Federal Formula Grant FFY 2027 Federal Formula Grant FFY 2027 Federal Formula Grant FFY 2027 Federal Formula Grant	100,000 100,000 100,000 100,000 100,000 TBD 540,000 731,250 2,500,000 3,000,000 12,500,000 12,500,000 12,500,000 12,500,000 141,575 741,576 741,576 741,576	P49990XX0 New New P49570.XXX	2,000,000 540,000 731,250 2,500,000 0 5,871,250	2,000,000 30,500,000 741,575	2,000,000 15,500,000 741,576	2,000,000	2,000,000 0 741,576	10,000,00 540,00 731,25 48,500,00 2,966,30
Planning Studies (Transportation for Livable Cor FY 2024 Local Funds FY 2025 Local Funds FY 2026 Local Funds FY 2026 Local Funds FY 2027 Local Funds FY 2027 Local Funds FY 2028 Local Funds RTA Development Fund Contingency 2024 - 28 (TBD) Planning Studies - TOD Broadway SFY 2023 - TOD Comp Grant Planning Studies - Barriers to Transit Access Study SFY 2023 - Comp Grant Metrohealth Line BRT FFY 2023 Federal Formula Grant FFY 2024 Federal Formula Grant SFY 2025 TBD) FFY 2025 Federal Formula Grant FFY 2026 (TBD) NOACA Unserve Areas - 5307 CUA FFY 2025 Federal Formula Grant FFY 2026 Federal Formula Grant FFY 2027 Federal Formula Grant FFY 2028 Federal Formula Grant FFY 2027 Federal Formula Grant FFY 2028 Federal Formula Grant	100,000 100,000 100,000 100,000 100,000 TBD 540,000 731,250 2,500,000 3,000,000 12,500,000 12,500,000 12,500,000 12,500,000 141,575 741,576 741,576 741,576	P49990XX0 New New P49570.XXX P51670XX0	2,000,000 540,000 731,250 2,500,000 0 5,871,250	2,000,000 30,500,000 741,575	2,000,000 15,500,000 741,576	2,000,000 0 741,576	2,000,000 0 741,576	10,000,00 540,00 731,25 48,500,00 2,966,30
Planning Studies (Transportation for Livable Cor FY 2024 Local Funds FY 2025 Local Funds FY 2026 Local Funds FY 2027 Local Funds FY 2027 Local Funds FY 2028 Local Funds RTA Development Fund Contingency 2024 - 28 (TBD) Planning Studies - TOD Broadway SFY 2023 - TOD Comp Grant Planning Studies - Barriers to Transit Access Study SFY 2023 - Comp Grant Metrohealth Line BRT FFY 2023 Federal Formula Grant FFY 2024 Federal Formula Grant FFY 2025 Funderal Formula Grant FY 2026 (TBD) NOACA Unserve Areas - 5307 CUA FFY 2025 Federal Formula Grant FFY 2026 Federal Formula Grant FFY 2026 Federal Formula Grant FFY 2027 Federal Formula Grant FFY 2028 Federal Formula Grant FFY 2027 Federal Formula Grant FFY 2028 Federal Formula Grant FFY 2027 Federal Formula Grant FFY 2028 Federal Formula Grant FFY 2027 Federal Formula Grant FFY 2028 Federal Formula Grant	100,000 100,000 100,000 100,000 100,000 TBD 540,000 731,250 2,500,000 3,000,000 12,500,000 12,500,000 12,500,000 12,500,000 141,575 741,576 741,576 741,576	P49990XX0 New New P49570.XXX	2,000,000 540,000 731,250 2,500,000 0 5,871,250 SEMENTS	2,000,000 30,500,000 741,575	2,000,000 15,500,000 741,576	2,000,000	2,000,000 0 741,576	10,000,00 540,00 731,25 48,500,00 2,966,30
Planning Studies (Transportation for Livable Cor FY 2024 Local Funds FY 2025 Local Funds FY 2026 Local Funds FY 2026 Local Funds FY 2027 Local Funds FY 2027 Local Funds FY 2028 Local Funds RTA Development Fund Contingency 2024 - 28 (TBD) Planning Studies - TOD Broadway SFY 2023 - TOD Comp Grant Planning Studies - Barriers to Transit Access Study SFY 2023 - Comp Grant Metrohealth Line BRT FFY 2023 Federal Formula Grant FFY 2024 Federal Formula Grant FFY 2025 (TBD) FFY 2025 Federal Formula Grant FY 2026 (TBD) NOACA Unserve Areas - 5307 CUA FFY 2023 Federal Formula Grant FFY 2025 Federal Formula Grant FFY 2026 Federal Formula Grant FFY 2027 Federal Formula Grant FFY 2028 Federal Formula Grant FFY 2027 Federal Formula Grant FFY 2028 Federal Formula Grant FFY 2028 Federal Formula Grant FFY 2029 Federal Formula Grant FFY 2028 Federal Formula Grant	100,000 100,000 100,000 100,000 100,000 TBD 540,000 731,250 2,500,000 3,000,000 12,500,000 12,500,000 12,500,000 12,500,000 12,500,000 12,500,000 12,500,000 12,500,000 12,500,000 12,500,000 12,500,000 12,500,000 12,500,000	P49990XX0 New New P49570.XXX P51670XX0	2,000,000 540,000 731,250 2,500,000 0 5,871,250 SEMENTS	2,000,000 30,500,000 741,575	2,000,000 15,500,000 741,576	2,000,000 0 741,576	2,000,000 0 741,576	10,000,00 540,00 731,25 48,500,00 2,966,30
Planning Studies (Transportation for Livable Cor FY 2024 Local Funds FY 2025 Local Funds FY 2026 Local Funds FY 2027 Local Funds FY 2027 Local Funds FY 2027 Local Funds FY 2028 Local Funds RTA Development Fund Contingency 2024 - 28 (TBD) Planning Studies - TOD Broadway SFY 2023 - TOD Comp Grant Planning Studies - Barriers to Transit Access Study SFY 2023 - Comp Grant Metrohealth Line BRT FFY 2023 Federal Formula Grant FFY 2024 Federal Formula Grant FFY 2025 (TBD) FFY 2025 Federal Formula Grant FY 2026 (TBD) NOACA Unserve Areas - 5307 CUA FFY 2023 Federal Formula Grant FFY 2023 Federal Formula Grant FFY 2025 Federal Formula Grant FFY 2026 Federal Formula Grant FFY 2027 Federal Formula Grant FFY 2028 Federal Formula Grant FFY 2027 Federal Formula Grant FFY 2027 Federal Formula Grant FFY 2028 Federal Formula Grant FFY 2025 Federal Formula Grant	100,000 100,000 100,000 100,000 100,000 TBD 540,000 731,250 2,500,000 3,000,000 12,500,	P49990XX0 New New P49570.XXX P51670XX0	2,000,000 540,000 731,250 2,500,000 0 5,871,250 SEMENTS	2,000,000 30,500,000 741,575	2,000,000 15,500,000 741,576	2,000,000 0 741,576	2,000,000 0 741,576	10,000,00 540,00 731,25 48,500,00 2,966,30
Planning Studies (Transportation for Livable Cor FY 2024 Local Funds FY 2025 Local Funds FY 2026 Local Funds FY 2027 Local Funds FY 2027 Local Funds FY 2027 Local Funds FY 2028 Local Funds FY 2028 Local Funds RTA Development Fund Contingency 2024 - 28 (TBD) Planning Studies - TOD Broadway SFY 2023 - TOD Comp Grant Planning Studies - Barriers to Transit Access Study SFY 2023 - Comp Grant Metrohealth Line BRT FFY 2023 Federal Formula Grant FFY 2024 Federal Formula Grant FFY 2025 (TBD) NOACA Unserve Areas - 5307 CUA FFY 2025 Federal Formula Grant FFY 2026 Federal Formula Grant FFY 2027 Federal Formula Grant FFY 2028 Federal Formula Grant FFY 2025 Federal Formula Grant FFY 2026 Federal Formula Grant	100,000 100,000 100,000 100,000 100,000 TBD 540,000 731,250 2,500,000 3,000,000 15,000,000 12,500,000 12,500,000 12,500,000 12,500,000 12,575 741,576 741,576 741,576 741,576 THER PR ERATING URSEMENTS 1,001,373 1,740,075 5,252,874 6,022,249	P49990XX0 New New P49570.XXX P51670XX0	2,000,000 540,000 731,250 2,500,000 0 5,871,250 SEMENTS	2,000,000 30,500,000 741,575	2,000,000 15,500,000 741,576	2,000,000 0 741,576	2,000,000 0 741,576	10,000,00 540,00 731,25 48,500,00 2,966,30
Planning Studies (Transportation for Livable Cor FY 2024 Local Funds FY 2025 Local Funds FY 2026 Local Funds FY 2027 Local Funds FY 2027 Local Funds FY 2027 Local Funds FY 2028 Local Funds RTA Development Fund Contingency 2024 - 28 (TBD) Planning Studies - TOD Broadway SFY 2023 - TOD Comp Grant Planning Studies - Barriers to Transit Access Study SFY 2023 - Comp Grant Metrohealth Line BRT FFY 2023 Federal Formula Grant FFY 2024 Federal Formula Grant FFY 2025 (TBD) FFY 2025 Federal Formula Grant FY 2026 (TBD) NOACA Unserve Areas - 5307 CUA FFY 2023 Federal Formula Grant FFY 2023 Federal Formula Grant FFY 2025 Federal Formula Grant FFY 2026 Federal Formula Grant FFY 2027 Federal Formula Grant FFY 2028 Federal Formula Grant FFY 2027 Federal Formula Grant FFY 2027 Federal Formula Grant FFY 2028 Federal Formula Grant FFY 2025 Federal Formula Grant	100,000 100,000 100,000 100,000 100,000 TBD 540,000 731,250 2,500,000 3,000,000 12,500,	P49990XX0 New New P49570.XXX P51670XX0	2,000,000 540,000 731,250 2,500,000 0 5,871,250 SEMENTS	2,000,000 30,500,000 741,575	2,000,000 15,500,000 741,576	2,000,000 0 741,576	2,000,000 0 741,576	10,000,00 540,00 731,25 48,500,00 2,966,30
Planning Studies (Transportation for Livable Cor FY 2024 Local Funds FY 2025 Local Funds FY 2026 Local Funds FY 2026 Local Funds FY 2027 Local Funds FY 2027 Local Funds FY 2028 Local Funds RTA Development Fund Contingency 2024 - 28 (TBD) Planning Studies - TOD Broadway SFY 2023 - TOD Comp Grant Planning Studies - Barriers to Transit Access Study SFY 2023 - Comp Grant Metrohealth Line BRT FFY 2023 Federal Formula Grant FFY 2024 FRAC FY 2025 Federal Formula Grant FFY 2026 Federal Formula Grant FFY 2027 Federal Formula Grant FFY 2027 Federal Formula Grant FFY 2027 Federal Formula Grant FFY 2028 Federal Formula Grant FFY 2027 Federal Formula Grant FFY 2028 Federal Formula Grant FFY 2025 Federal Formula Grant FFY 2026 Federal Formula Grant	100,000 100,000 100,000 100,000 100,000 TBD 540,000 3,000,000 15,000,000 12,500,000 12,	P49990XX0 New New P49570.XXX P51670XX0 P51670XX0	2,000,000 540,000 731,250 2,500,000 0 5,871,250 SEMENTS	2,000,000 30,500,000 741,575	2,000,000 15,500,000 741,576	2,000,000 0 741,576	2,000,000 0 741,576	500,000 10,000,000 540,000 731,250 48,500,000 2,966,300 63,237,550 26,992,450

RAIL PROJECTS								
ELECTRICAL SYSTEM								
		P21320180	2 000 000	2 000 000	2 000 000	0	0	6 000 000
OCS Replacement and Upgrade Plan FFY 2023 Federal Formula Grant	2,000,000	P21320180	2,000,000	2,000,000	2,000,000	U	٥	6,000,000
FFY 2024 Federal Formula Grant	2,000,000							
FFY 2025 Federal Formula Grant	2,000,000							
Substation Improvement Drogram		P2180X00	0	3,937,500	4 000 000	0	0	7 027 500
Substation Improvement Program		P2180X00	U	3,937,500	4,000,000	U	٥	7,937,500
FFY 2024 Federal Formula Grant	3,937,500							
FFY 2025 Federal Formula Grant	4,000,000							
Dell Consolor Hedronord Cobline			4 400 000	0	0	0		1,100,000
Rail Complex Underground Cabling FFY 2023 Federal Formula Grant	4 400 000		1,100,000	0	0	0	0	1,100,000
FFT 2023 Federal Formula Grant	1,100,000							
	Sub-Total: Elec	trical System	3,100,000	5.937.500	6,000,000	0	0	15,037,500
TRAIN CONTROL / SIGNALS			2,122,222	-,,	-,,	-	-	10,000,000
TIGHT GONTROL / GIGHALO								
0: 10 1 11 1 1		D000000000	4 500 500	0.000.500	4 000 000	4 000 000	4 000 000	10.055.000
Signal System Upgrade Program FFY 2023 Federal Formula Grant	1,592,500	P26800X00	1,592,500	3,362,500	4,000,000	4,000,000	4,000,000	16,955,000
FFY 2023 Federal Formula Grant	3,362,500							
FFY 2024 Federal Formula Grant	4,000,000							
FFY 2026 Federal Formula Grant	4,000,000							
FFY 2027 Federal Formula Grant	4,000,000							
2027 I Gaordi i Officia Official	4,000,000							
Light Rail Fiber Optics			1,000,000	5,625,000	0	0	0	6,625,000
FFY 2023 Federal Formula Grant	1,000,000		,,	-,- =,===	-	-	1	-,,-00
FFY 2024 Federal Formula Grant	5,625,000							
	Sub-Total: Train Cor	trol / Signals	2,592,500	8,987,500	4,000,000	4,000,000	4,000,000	23,580,000
TRACK REHABILITATION								
Rail Infrastructure Program		P23320X00	1,000,000	1,000,000	1,000,000	1.000.000	1.000.000	5,000,000
FFY 2023 Federal Formula Grant	1,000,000							
FFY 2024 Federal Formula Grant	1,000,000							
FFY 2025 Federal Formula Grant	1,000,000							
FFY 2026 Federal Formula Grant	1,000,000							
FFY 2027 Federal Formula Grant	1,000,000							
On-Call Rail Engineering Services		P23800240	200,000	200,000	200,000	200,000	200,000	1,000,000
FFY 2023 Federal Formula Grant	200,000	1 200002 10	200,000	200,000	200,000	200,000	200,000	1,000,000
FFY 2024 Federal Formula Grant	200,000							
FFY 2025 Federal Formula Grant	200,000							
FFY 2026 Federal Formula Grant	200,000							
FFY 2027 Federal Formula Grant	200,000							
		L	_	_				
Light Rail Rehabilitation Program	7	P24800400	15,500,000	15,500,000	15,500,000	0	0	46,500,000
FFY 2023 Federal Formula Grant	6,000,000							
FY 2024 TBD	9,500,000							
FFY 2024 Federal Formula Grant	6,000,000							
SFY 2025 ODOT TRAC	9,500,000							
FFY 2025 Federal Formula Grant	6,000,000							
SFY 2026 ODOT TRAC	9,500,000							
Red Line East Track Rehabiliation		P24800X40	_	_				
FFY 2023 Federal Formula Grant	2,000,000	"	2,000,000	500,000	0	0	17,000,000	19,500,000
FFY 2024 Federal Formula Grant	500,000							
FFY 2025 Federal Formula Grant	0							
FFY 2026 Federal Formula Grant	0							
FFY 2027 Federal Formula Grant	17,000,000							
Light Rail Blue Line Guard Walls & Ro	etaining Walls	P24800X60	1,800,000	0	0	0	0	1,800,000
FFY 2023 Federal Formula Grant	1,800,000	. 24000/00	1,000,000	U	U	U	ď	1,000,000
- ·-	,,							
S Curve Property Acquisition		New	1,000,000	0	0	0	0	1,000,000
FY 2024 TBD	1,000,000							
								_
Track 3 Repairs & CRMF Interior Wash			0	0	900,000	5,925,000.00	0	6,825,000
FFY 2025 Federal Formula Grant	900,000							
FFY 2026 Federal Formula Grant	5,925,000							
	Sub-Total: Track F	Rehabilitation	21,500,000	17,200,000	17,600,000	7,125,000	18,200,000	81,625,000
	Jub-i Jiai. Hack P	wiiabiiilaliUil	21,000,000	17,200,000	17,000,000	1,123,000	10,200,000	01,020,000

RAIL STATION REHABILITATION					_			
W. 25th Street Station Rehab		New	0	1,025,000	0	10,200,000	0	11,225,000
FFY 2024 Federal Formula Grant	1,025,000							
FFY 2025 Federal Formula Grant	0							
FFY 2026 Federal Formula Grant	10,200,000							
E.79th Street Light Rail Station		P24800X60	11,750,000	0	0	0	0	11,750,000
FFY 2023 Federal Formula Grant	1,750,000							
FY 2023 – All Station Accessibility Program	m 10,000,000							
8 Blue Line Stations		P24800X60	0	16,000,000	0	0	0	16,000,000
FY 2025 ASAP	16,000,000							
8 Green Line Stations		P24800X60	0	0	0	16,000,000	0	16,000,000
FY 2027 ASAP	16,000,000							
Sub-	Total: Rail Station F	Rehabilitation	11,750,000	17,025,000	0	26,200,000	0	54,975,000
RAIL VEHICLE FLEET								
Rail Capital Spare Parts Program		P16390X00	500,000	500,000	500,000	500,000	500,000	2,500,000
FFY 2023 Federal Formula Grant	500,000							
FFY 2024 Federal Formula Grant	500,000							
FFY 2025 Federal Formula Grant	500,000							
FFY 2026 Federal Formula Grant	500,000							
FFY 2026 Federal Formula Grant								
TEL 2027 FEDERAL FORMULA GRADIL	500,000]						
Dell Line Cod Bell W. 1. 5		D40000000	0 🕶	4 000 000 🔽	0 -	2 252 222	4 050 000	0.500.000
Rail Line Car/ Rail Work Equipment		P46390XXX	0	4,000,000	U	3,250,000	1,250,000	8,500,000
FFY 2024 Federal Formula Grant	4,000,000							
FFY 2025 Federal Formula Grant	0							
FFY 2026 Federal Formula Grant	3,250,000							
FFY 2027 Federal Formula Grant	1,250,000							
RAIL CAR REPLACEMENT PROGRAM								
2021-2024 HRV Rail Replacement Program		P14390200	9,900,000	0	0	0	0	9,900,000
FFY 2023 Federal Formula Grant	5,900,000							
FY 2024 (TBD)	4,000,000							
		l L	_	_	_	_		
2024-2029 LRV Rail Replacement Program		P14390XXX	24,087,500	26,000,000	20,000,000	10,000,000	12,500,000	92,587,500
FFY 2023 Federal Formula Grant	3,087,500							
SFY 2024 OTP2	10,000,000							
FY 2024 (TBD)	11,000,000							
FFY 2024 Federal Formula Grant	6,000,000	1						
SFY 2025 OTP2								
	10,000,000							
FY 2025 (TBD)	10,000,000							
FFY 2025 Federal Formula Grant	7,500,000							
SFY 2026 OTP2	10,000,000							
FY 2026 (TBD)	2,500,000							
FFY 2026 Federal Formula Grant	10,000,000							
FFY 2027 Federal Formula Grant	12,500,000							
FF 1 2027 Federal Formula Grant	12,300,000							
2002 2006 DODD D.". I	-4i	DOMOGRACI	0.000.000	4 000 000	•	^	_ [40.000.000
2022-2026 RCRP -Rail Infrastructure Modific FFY 2023 Federal Formula Grant	ation Upgrades 8.000.000	P24800XXX	8,000,000	4,000,000	0	0	0	12,000,000
FFY 2023 Federal Formula Grant FFY 2024 Federal Formula Grant	4,000,000						- 1	
	.,555,500							
	Sub-Total: Rail	Vehicle Fleet	42,487,500	34,500,000	20,500,000	13,750,000	14,250,000	125,487,500
	TAL - RAIL PR	OJECTS"	81,430,000	83,650,000	48,100,000	51,075,000	36,450,000	300,705,000
TRANSIT CENTERS								
Enhanced ADA Access (Enhancement Item)	P49800X00	300,000	300,000	375,000	375,000	375,000	1,725,000
FFY 2023 Federal Formula Grant	300,000						· [
FFY 2024 Federal Formula Grant	300,000							
FFY 2025 Federal Formula Grant	375,000							
FFY 2026 Federal Formula Grant	375,000							
FFY 2027 Federal Formula Grant	375,000							
							- 1	
Stephanie Tubbs Jones Canopy		P30800030	1,000,000	0	0	0	0	1,000,000
FFY 2023 Federal Formula Grant	1,000,000							
TOTA	L - TRANSIT C	ENTERS	1,300,000	300,000	375,000	375,000	375,000	2,725,000
TOTAL RTA	DEVELOPME	NT FUND	142,245,993	173,495,767	145,965,697	109,798,822	95,006,210	666,512,489
TOTA	L RTA CAPIT	AL FUND	4,028,921	4,037,524	3,946,353	4,263,730	4,007,150	20,283,678
TOTAL CAPITAL	IMDDOVENIE	NT DI ANIF	446 274 244	477 500 004	440.040.050	444 060 550	00.040.000	606 706 405
I UTAL CAPITAL	INIFRUVEIVIE	INIFLAIN	146,274,914	177,533,291	149,912,050	114,062,552	99,013,360	686,796,167